# FY 2024 General Fund Analysis and Treasurer's Monthly Reports October 21, 2024



# For the Month Ending August 31, 2024

Prepared by: Karen Ervin Treasurer/CFO

# **SECTION I**

Five Year Forecast (May 31, 2024) General Fund Variance Analysis: Cash, Revenue, & Expenditure



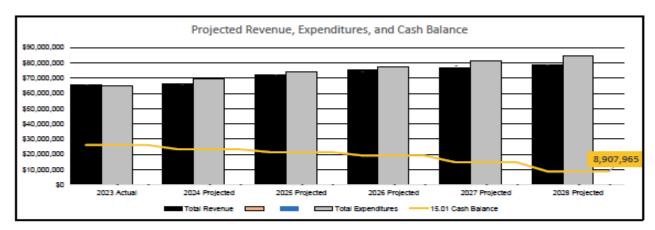
# Five-Year Forecast (FY 2024 - FY 2028)

#### LEBANON CITY SCHOOL DISTRICT - WARREN COUNTY

#### May, 2024

#### Forecast Summary

Lebanon City School District



Note: Cash balance (Line 7.020) plus any existing levy modeled as renewed or new during the forecast.

nancial Forecast	Fiscal Year	Fiscal Year	Fiscal Year	Fiscal Year	Fiscal Year
	2024	2025	2026	2027	2028
Beginning Balance (Line 7.010) Plus Renewal/New Levies Modeled	26,220,438	23,372,518	21,474,987	19,296,648	14,936,379
+ Revenue	66,441,977	72,058,943	75,584,335	76,912,519	78,487,872
+ Proposed Renew/Replacement Levies	-	-	-	-	-
+ Proposed New Levies	-	-	-	-	-
- Expenditures	(69,289,898)	(73,956,474)	(77,762,673)	(81,272,788)	(84,516,287
= Revenue Surplus or Deficit	(2,847,921)	(1,897,531)	(2,178,338)	(4,360,269)	(6,028,415
Line 7.020 Ending Balance with renewal/new levies	23,372,518	21,474,987	19,296,648	14,936,379	8,907,965

Analysis Without Renewal Levies Included:

Revenue Surplus or Deficit w/o Levies (2	2,847,921) (1,8	397,531) (2,178,	,338) (4,360,2	269) (6,028,415)
Ending Balance w/o Levies 23	,372,518 21,4	474,987 19,296,	,648 14,936,3	8,907,965

In FY 2024 a revenue shortfall is expected. This means that expenditures are expected to be greater than revenue by \$2,847,921 in FY 2024. By the last year of the forecast, FY 2028, the district is expected to have a revenue shortfall where expenditures are projected to be greater than revenue by \$6,028,415. The district would need to cut its FY 2028 projected expenses by 7.13% in order to balance its budget without additional revenue.

The district's cash balance is positive at year-end in FY 2024 and is projected to worsen by FY 2028. A worsening cash balance can erode the district's financial stability over time.

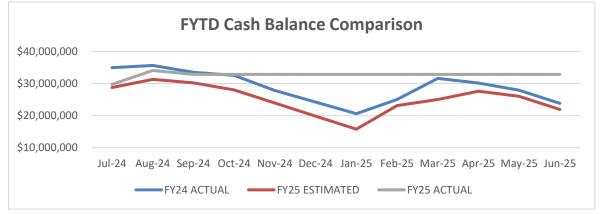
Ohio adopted the Fair School Funding Plan (FSFP) in FY 2022. The plan was continued with increasing phase-in of the formula results. In FY 2024 the per pupil base cost caclulations were updated from FY 2018 cost data to FY 2022. For Lebanon City School District the calculated Base Cost total is \$40,509,356 in FY 2024. The state's share of the calculated Base Cost total is \$10,626,819 or \$2,171 per pupil.

### COMPARISON OF CASH BALANCES September 30, 2024

Actual Cash Balance		\$32,859,378
Estimated Cash Balance		\$30,220,725
Variance From Estimate	OVER	\$2,638,653
Percent Variance From Estimate	OVER	8.73%
Previous Year Cash Balance		\$33,488,921
Current Encumbrances		\$5,750,471
Current Unencumbered Cash Balance		\$27,108,906
Current Days of Operating Cash (based on	133.79	
Estimated Fiscal Year End Days of Operation	108.29	
Minimum General Fund Cash Balance Thre	36.50	
Future Goal for General Fund Cash Balanc	e per Fiscal Policy	120.00

**DESCRIPTION:** General Fund cash balance as projected on 5-year financial forecast. Actual cash balance to determine number of days of operating cash.

**COMMENTS:** Cash balance is trending higher than the forecast. Many of the expense categories were estimated higher than where we are currently, and Other Receipts are due to Medicard cost rimebursement.

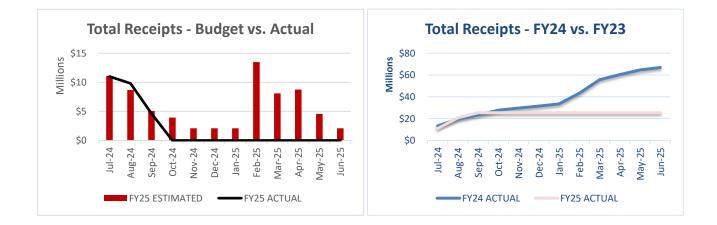


#### COMPARISON OF TOTAL RECEIPTS September 30, 2024



**DESCRIPTION:** This category consists of all General Fund revenues contained within this report.

**COMMENTS:** Total receipts are trending higher than the forecast primarily due to a catch-up payment of Medicaid reimbursement costs.

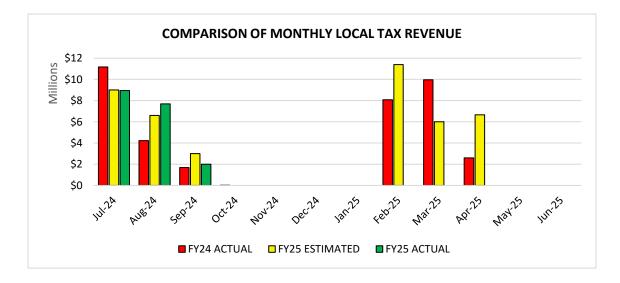


#### COMPARISON OF LOCAL TAXES September 30, 2024

		Monthly		Fiscal Year 2025 Year-to-Date
Actual Tax Receipts		\$1,999,764		\$18,628,764
Estimated Tax Receipts		\$3,000,000		\$18,600,000
Variance From Estimate	UNDER	(\$1,000,236)	OVER	\$28,764
Variance From Estimate	UNDER	-33.34%	OVER	0.15%
Actual Prior Year		\$1,691,869		\$17,093,869
Total Fiscal Year 2025 Estir	mate			\$42,658,339
Percent Of Total Estimate F	Received			43.67%
Percent Of Budget Year Co	mpleted	<b>3</b> n	nonth(s)	25.00%

**DESCRIPTION:** This category consists of real and personal property taxes. Real property taxes are received in September and April with advances being available the two months prior to settlement. Personal Property taxes are received in October and June.

**COMMENTS:** Total receipts are trending in line with the forecast.

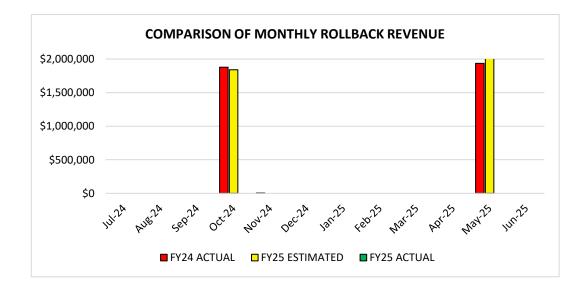


## COMPARISON OF STATE ROLLBACK September 30, 2024

		Monthly			Fiscal Year 2025 Year-to-Date
Actual State Receipts			\$0		\$0
Estimated State Receipts			\$0		\$0
Variance From Estimate	OVER		\$0	OVER	\$0
Variance From Estimate	OVER	#DIV/0!		OVER	#DIV/0!
Actual Prior Year			\$0		\$0
Total Fiscal Year 2025 Estimate					\$4,319,598
Percent Of Total Estimate Received					0.00%
Percent Of Budget Year Completed			<b>3</b> r	month(s)	25.00%

**DESCRIPTION:** This category consists of homestead/rollback and \$10,000 exemptions received once for the \$10,000 exemption. Rollback is paid by the State of Ohio around November and May.

#### **COMMENTS:** Total receipts are trending in line with the forecast.

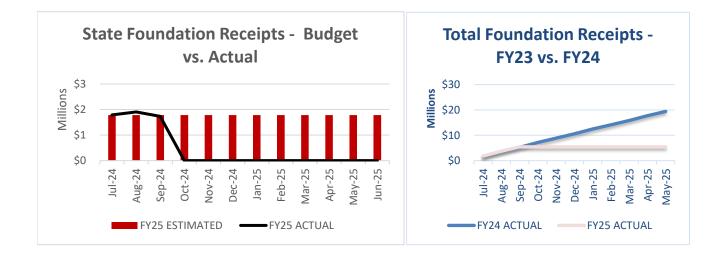


### COMPARISON OF STATE FOUNDATION September 30, 2024

		Monthly		Fiscal Year 2025 Year-to-Date
Actual State Receipts		\$1,729,880		\$5,421,180
Estimated State Receipts		\$1,782,875		\$5,348,625
Variance From Estimate	UNDER	(\$52,995)	OVER	\$72,555
Variance From Estimate	UNDER	-2.97%	OVER	1.36%
Actual Prior Year		\$1,651,969		\$5,231,003
Total Fiscal Year 2025 Estima	te			\$21,394,504
Percent Of Total Estimate Rec	eived			25.34%
Percent Of Budget Year Completed		<b>3</b> month(s)		25.00%

**DESCRIPTION:** This category consists of unrestricted and restricted state aid.

**COMMENTS:** Total receipts are trending in line with the forecast.

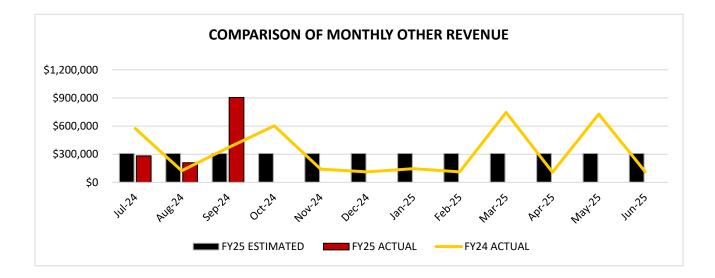


### COMPARISON OF OTHER REVENUES September 30, 2024

		Monthly		Fiscal Year 2025 Year-to-Date
Actual Other Receipts		\$903,981		\$1,395,861
Estimated Other Receipts		\$307,209		\$921,627
Variance From Estimate	OVER	\$596,772	OVER	\$474,234
Variance From Estimate	OVER	194.26%	OVER	51.46%
Actual Prior Year		\$368,899		\$1,066,676
Total Fiscal Year 2025 Estimate				\$3,686,509
Percent Of Total Estimate Receiv	red			37.86%
Percent Of Budget Year Complet	ed	<b>3</b> n	nonth(s)	25.00%
reicent of budget real complet	eu	5 1	ionin(3)	23.0070

**DESCRIPTION:** This category consists of advances-in, transfers-in, notes received, other state sources, tuition, rent, sale of assets, and other miscellaneous revenues.

**COMMENTS:** Total receipts are trending more than the forecast. The majority of this increase was due to a catch-up payment from the State of Medicaid reimbursement costs.

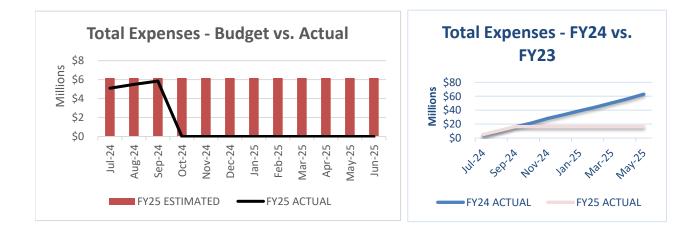


#### COMPARISON OF TOTAL EXPENDITURES September 30, 2024

		Monthly		Fiscal Year 2025 Year-to-Date
Actual Expenditures		\$5,841,950		\$16,426,016
Estimated Expenditures		\$6,163,039		\$18,489,117
Variance From Estimate	UNDER	(\$321,089)	UNDER	(\$2,063,101)
Variance From Estimate	UNDER	-5.21%	UNDER	-11.16%
Actual Prior Year		\$5,854,239		\$16,123,066
Total Fiscal Year 2025 Estim	ate			\$73,956,474
Percent Of Total Estimate Sp	pent			22.21%
Percent Of Budget Year Con	npleted	3 -	month(s)	25.00%

**DESCRIPTION:** This category consists of all expenditures contained within this report.

**COMMENTS:** FYTD expenditures are trending less than the forecast. If this trend continues, we will need to modify the five-year forecast to address our current assumptions.

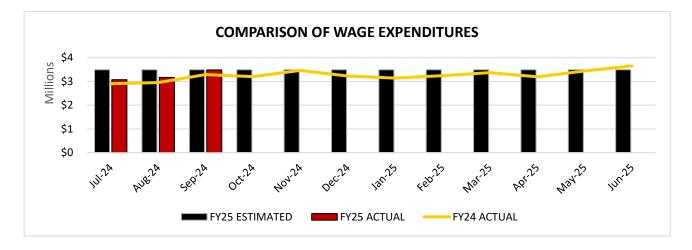


### COMPARISON OF WAGE EXPENDITURES September 30, 2024

		Monthly		Fiscal Year 2025 Year-to-Date
Actual Wage Expenditures		\$3,482,952		\$9,725,067
Estimated Wage Expenditures		\$3,490,596		\$10,471,788
Variance From Estimate	UNDER	(\$7,644)	UNDER	(\$746,721)
Variance From Estimate	UNDER	-0.22%	UNDER	-7.13%
Actual Prior Year		\$3,290,524		\$9,143,961
Total Fiscal Year 2025 Estimate				\$41,887,150
Percent Of Total Estimate Spent				23.22%
Percent Of Budget Year Complete	ed	<b>3</b> r	nonth(s)	25.00%
Percent of Wage Expenditures to	38.22%			
Percent of Wage Expenditures to Total Expenditures				59.21%
Total Percent of Wages & Fringes	to Expenditure	es		83.72%

**DESCRIPTION:** This category consists of regular wages, substitute wages, and supplementals, etc.

**COMMENTS:** FYTD expenditures are trending less than the forecast. If this trend continues, we will have to adjust the five-year forecast accordingly.

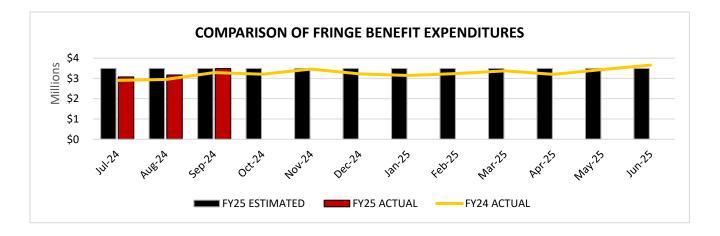


## COMPARISON OF FRINGE BENEFIT EXPENDITURES September 30, 2024

	-	Monthly		Fiscal Year 2025 Year-to-Date
Actual Fringe Benefit Expenditur	res	\$1,345,520		\$4,026,460
Estimated Fringe Benefit Expenditures		\$1,437,559		\$4,312,677
Variance From Estimate	UNDER	(\$92,039)	UNDER	(\$286,217)
Variance From Estimate	UNDER	-6.40%	UNDER	-6.64%
Actual Prior Year		\$1,399,736		\$3,994,550
Total Fiscal Year 2025 Estimate				\$17,250,709
Percent Of Total Estimate Spen	t			23.34%
Percent Of Budget Year Comple	eted	3	month(s)	25.00%
Percent of Fringe Benefits to Re Total Percent of Wages & Fringe				15.82% 54.04%
Percent of Fringe Benefits to To	tal Expenditures			24.51%
Total Percent of Wages & Fringe	es to Expenditure	S		83.72%

**DESCRIPTION:** This category consists of employee insurance programs, retirement, Medicare, etc.

**COMMENTS:** FYTD expenditures are trending less than the forecast. We will need to evaluate our assumptions in the five-year forecast to adjust appropriately.

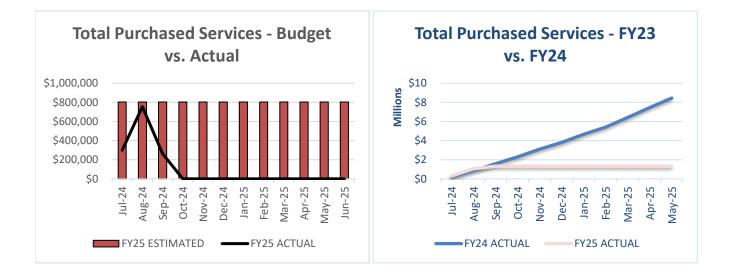


### COMPARISON OF PURCHASED SERVICE EXPENDITURES September 30, 2024

		Monthly		Fiscal Year 2025 Year-to-Date
Actual Service Expenditures		\$261,120		\$1,315,629
Estimated Service Expenditures		\$804,238		\$2,412,714
Variance From Estimate	UNDER	(\$543,118)	UNDER	(\$1,097,085)
Variance From Estimate	UNDER	-67.53%	UNDER	-45.47%
Actual Prior Year		\$714,850		\$1,579,224
Total Fiscal Year 2025 Estimate				\$9,650,851
Percent Of Total Estimate Spent				13.63%
Percent Of Budget Year Completed		3	month(s)	25.00%

**DESCRIPTION:** This category consists of contract services, utilities, lease purchase costs, repairs, etc.

**COMMENTS:** FYTD expenditures are trending less than the forecast. We will continue to monitor these expenses and adjust the forecast accordingly.

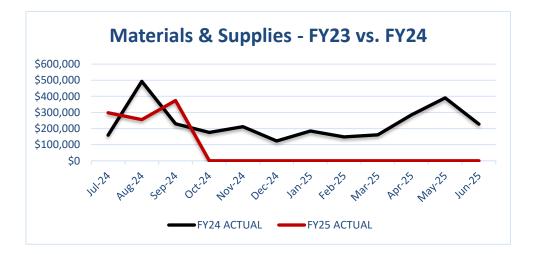


### COMPARISON OF SUPPLIES & MATERIAL EXPENDITURES September 30, 2024

		Monthly		Fiscal Year 2025 Year-to-Date
Actual Material Expenditures		\$374,105		\$927,378
Estimated Material Expenditures		\$265,570		\$796,710
Variance From Estimate	OVER	\$108,535	OVER	\$130,668
Variance From Estimate	OVER	40.87%	OVER	16.40%
Actual Prior Year		\$229,518		\$882,172
Total Fiscal Year 2025 Estimate				\$3,186,844
Percent Of Total Estimate Spent				29.10%
Percent Of Budget Year Completed		3	month(s)	25.00%

**DESCRIPTION:** This category consists of office supplies and instructional supplies.

**COMMENTS:** FYTD expenditures are trending higher than the forecast. We will continue to monitor this and adjust the five year forecast as necessary.

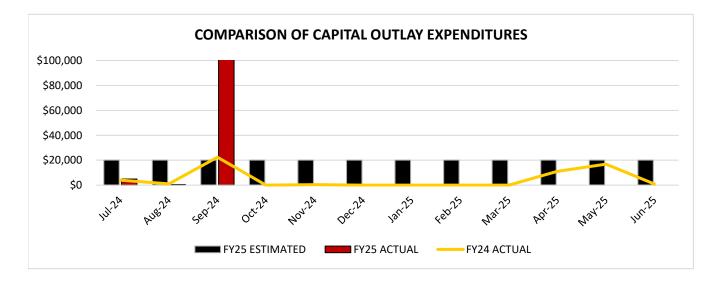


## COMPARISON OF EQUIPMENT & CAPITAL EXPENDITURES September 30, 2024

		Monthly		Fiscal Year 2025 Year-to-Date
Actual Equipment Expenditures		\$128,632		\$134,093
Estimated Equipment Expenditures		\$20,053		\$60,159
Variance From Estimate	OVER	\$108,579	OVER	\$73,934
Variance From Estimate	OVER	541.46%	OVER	122.90%
Actual Prior Year		\$22,405		\$27,477
Total Fiscal Year 2025 Estimate				\$240,640
Percent Of Total Estimate Spent				55.72%
Percent Of Budget Year Completed		3	25.00%	

**DESCRIPTION:** This category consists of new and replacement equipment, and capital outlay.

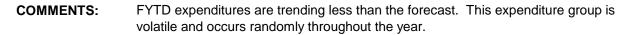
# **COMMENTS:** FYTD expenditures are trending higher than the forecast. Capital expenditures are dependent upon need, so costs tend to be inconsistent throughout the year.

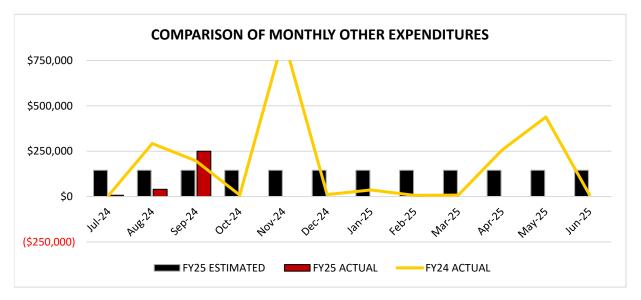


#### COMPARISON OF ALL OTHER EXPENDITURES September 30, 2024

		Monthly		Fiscal Year 2025 Year-to-Date
Actual Other Expenditures		\$249,620		\$297,389
Estimated Other Expenditures		\$145,023		\$435,069
Variance From Estimate	OVER	\$104,597	UNDER	(\$137,680)
Variance From Estimate	OVER	72.12%	UNDER	-31.65%
		¢407.000		¢405.000
Actual Prior Year		\$197,206		\$495,682
Total Fiscal Year 2025 Estimate	e			\$1,740,280
Percent Of Total Estimate Sper	nt			17.09%
Percent Of Budget Year Compl	leted	3	month(s)	25.00%

**DESCRIPTION:** This category consists of advances, transfers, contingencies, auditor/treasurer fees, county board deductions, etc.





# **SECTION II**

**Fiscal Policy** 



# **Fiscal Policy**



#### 1. Structurally Balanced Budget

The annual Operating Budget will be structurally balanced throughout the budget process. Recurring revenues will equal or exceed recurring expenditures in both the proposed and adopted Operating Budgets. If a structural imbalance occurs, a plan will be developed by the Superintendent and Treasurer to bring the budget back into structural balance.

#### 2. Report on How the Budget Is Balanced

The District Superintendent and Treasurer shall report to the Board on how the budget is balanced with a concise narrative, and if the budget is not in balance, the Superintendent and Treasurer will clearly delineate why and present a plan of options for corrective action within 90 days of the initial report.

#### **3.** General Fund Balance

The District shall maintain a General Fund Balance as follows:

• An unencumbered operating reserve equivalent to 10% (36.5 days of operating cash) or more of the General Fund's annual expenditure budget at fiscal year-end.

• The District will also only expend up to 100% of the District's annual available resources minus the prior year's reserve without board approval until an unencumbered operating reserve of 20% is

#### 4. Use of One-Time Resources

Once the General Fund budget is brought into structural balance, one-time resources such as proceeds from asset sales, debt refinancing, one-time grants, revenue windfalls, budget savings, and similar non-recurring revenues shall not be used for current or new operating expenses. Appropriate uses of one-time resources include establishing and rebuilding emergency and operating reserves, early retirement of debt, capital expenditures and other non-recurring expenditures.

#### 5. Accounting and Financial Reporting

The District will conform to generally accepted accounting principles as promulgated by Government Account Standards Board (GASB) and the Government Finance Officers Association (GFOA). Reporting will include the following:

• Interim Financial Reports: The Treasurer will prepare monthly financial reports for the Board of Education that analyze and evaluate the District's financial performance based upon the District's spending plan which is a month by month breakdown of anticipated revenues and expenditures for the entire fiscal year.

• Red Flag Exceptions: The Treasurer shall advise the Board of Education of significant negative or positive financial information as soon as he or she becomes aware of it and assesses the impact of the financial information on the District's financial situation.

#### 6. Grants

District Staff will identify, apply for and effectively administer federal, state, local and other grants, which address the District's priorities and policy objectives and provide a positive cost benefit to the District, as determined by the Superintendent or his/her designee.

#### 7. Financial Planning

The District shall develop a long-range financial plan that forecasts General Fund expenditures and revenues, which will include three years of history and five years of projections. The long-range financial plan will be updated and filed with the State of Ohio before every May 31st and October 31st. As part of the budget process, the Treasurer will advise the Board of potential long-range positive and negative trends along with an executive summary of those trends. The long-range financial plan should include an analysis of such factors as:

- State Revenue and Expenditure Impacts
- Legislative Issues Passed and Pending
- Real Estate Development Commercial and Residential
- Demographic Changes Effecting Student Population
- And Other Indicators Affecting Funding and Expenditures

#### 8. General Obligation Debt Limits

In keeping with the policy of fiscal responsibility, the District will stay within the General Assemblies debt limitations of nine percent of its tax valuation, except where allowed by law.

#### 9. Policy Annual Review

Each fiscal year, the District's Community Audit Advisory Committee (CAAC) will review/revise this policy and make recommendations to the Board of Education for adoption.

# **SECTION III**

Cash Summary Report (all funds) Disbursement Summary Report Lebanon CSD Bank Reconciliation Report Lebanon CSD Payroll Reconciliation Report Lebanon CSD Investment Report Lebanon CSD Interest Earnings Report



Full Account Code	Description	Initial Cash	MTD Received	FYTD Received	MTD Expended	FYTD Expended	Fund Balance	Encumbrance	Unencumbered Balance
001-0000	General Fund	\$ 23,839,589.55	\$ 4.633.624.81	\$ 25,445,804.37	\$ 5.841.949.59	\$ 16.426.016.36	\$ 32,859,377,56	\$ 5,750,471.16	\$ 27.108.906.40
002-0000	Bond Retirement Fund	9,766,977.68	2,161,557.74	2,245,222.94	23,974.81	23,974.81	11,988,225.81	4,333,300.00	7,654,925.81
003-9008	Lebanon Athletic Facilities Improvements	1,914,344.10	13,278.78	13,162.60	91,122.70	1,686,388.70	241,118.00	125,522.01	115,595.99
003-9099	Capital Projects Fund	2,742,281.79	658,279.49	690,499.18	496,847.84	1,015,551.31	2,417,229.66	1,192,992.95	1,224,236.71
004-9000	Building Fund	46,114.94	105.32	500.35	0.00	0.00	46,615.29	0.00	46,615.29
004-9001	Energy Conservation Fund	9,994.32	0.00	0.00	0.00	0.00	9,994.32	0.00	9,994.32
004-9002	2013 Building Fund LFI	324,393.01	0.00	0.00	0.00	0.00	324,393.01	0.00	324,393.01
004-9003	Building Fund/LFI Interest	(5,697.71)	734.59	3,508.03	0.00	0.00	(2,189.68)	0.00	(2,189.68)
006-0000	Cafeteria Fund	911,949.60	143,745.05	242,392.48	297,995.51	523,369.63	630,972.45	537,043.64	93,928.81
007-9002	Coca-Cola Scholarship Fund	0.00	1,200.00	1,200.00	0.00	0.00	1,200.00	0.00	1,200.00
007-9003	Lebanon CSD Administration Scholarship Fund	1,553.73	6.82	21.22	0.00	0.00	1,574.95	0.00	1,574.95
007-9006	Dennis Barr Jeffery Memorial Scholarship Fund	122.31	0.54	1.68	0.00	0.00	123.99	0.00	123.99
007-9007	Audrey Aileen Kite Scholarship Fund	138,365.12	607.00	1,889.41	0.00	0.00	140,254.53	0.00	140,254.53
007-9009	Jarod Bennett Memorial Fund	607.20	2.66	8.29	0.00	0.00	615.49	0.00	615.49
007-9013	Donald L. Palmer Scholarship Fund	8,402.56	36.86	114.74	0.00	0.00	8,517.30	0.00	8,517.30
007-9016	Unclaimed Monies Fund	6,664.24	20,241.64	31,750.94	0.00	0.00	38,415.18	0.00	38,415.18
007-9017	Diversity and Achievement Scholarship	548.28	2.41	7.49	0.00	0.00	555.77	0.00	555.77
007-9019	Gloria Taylor Memorial Scholarship	12,009.75	52.69	164.00	0.00	0.00	12,173.75	0.00	12,173.75
007-9020	Misc. Scholarships	1,000.00	0.00	0.00	0.00	0.00	1,000.00	0.00	1,000.00
007-9100	Molly McCool Memorial Scholarship Fund	242.07	1.06	3.30	0.00	0.00	245.37	0.00	245.37
007-9101	Rosalee Satchell/Domino's Pizza Scholar. Fund	7,411.46	32.52	101.21	0.00	0.00	7,512.67	0.00	7,512.67
008-0000	Louisa Jurey Wright Scholarship Fund	15,790.94	69.25	215.09	0.00	0.00	16,006.03	0.00	16,006.03
008-9001	Michael Rourke Scholarship Fund		15.97	49.61	0.00	0.00	3,691.95	0.00	3,691.95
008-9002	Friends of Academics Scholarship Fund		455.36	1,414.39	0.00	0.00	105,254.24	0.00	105,254.24
008-9004	Ron LeFeber Memorial Scholarship Fund	6,288.65	27.80	136.11	0.00	0.00	6,424.76	0.00	6,424.76
009-9004	LJHS USS Fund	28,802.79	8,918.08	29,741.39	13,909.45	19,186.94	39,357.24	5,639.92	33,717.32
009-9005	LHS USS Fund	230,998.12	41,187.34	119,175.48	57,820.15	100,848.78	249,324.82	59,311.37	190,013.45
009-9006	Bowman USS Fund	4,714.45	5,900.50	29,321.25	838.60	30,810.12	3,225.58	3,987.36	(761.78)
009-9007	Berry USS Fund	2,233.10	3,366.50	14,765.75	4,967.06	12,739.71	4,259.14	10,983.66	(6,724.52)
009-9008	Donovan USS Fund	11,890.78	4,606.75	21,250.75	2,668.98	9,075.30	24,066.23	693.08	23,373.15
009-9009	Art USS Fund	3.57	4,831.50	15,678.95	3,052.70	3,052.70	12,629.82	36.00	12,593.82
009-9010	Math Grades 6-8 USS	372.55	524.00	2,314.75	0.00	0.00	2,687.30	0.00	2,687.30
009-9011	Virtual Learning Supplies	7,543.10	0.00	0.00	0.00	0.00	7,543.10	0.00	7,543.10

Full Account Code	Description	Initial Cash	MTD Received	FYTD Received	MTD Expended	FYTD Expended	Fund Balance	Encumbrance I	Unencumbered Balance
010-9000	Classroom Facilities Project State Share	\$ (478,279.29)	\$ 0.00	\$ 0.00	\$ 377,092.33	\$ 377,092.33	\$ (855,371.62)	\$ 290,052.93 \$	(1,145,424.55)
010-9001	Classroom Facilities Project Local Share	(88,314.34)	377,092.33	377,092.33	0.00	0.00	288,777.99	160,691.25	128,086.74
010-9900	Classroom Facilities State Share/Interest	333,229.87	0.00	0.00	0.00	0.00	333,229.87	0.00	333,229.87
010-9901	Classroom Facilities Local Share/Interest	1,772,051.30	653.94	653.94	0.00	0.00	1,772,705.24	0.00	1,772,705.24
018-9000	LJHS Neediest Kids of All	515.46	0.00	0.00	0.00	0.00	515.46	0.00	515.46
018-9001	Bowman Neediest Kids of All	2.38	0.00	2,000.00	0.00	0.00	2,002.38	1,000.00	1,002.38
018-9002	LJHS Morning Market	6,607.20	129.00	129.00	37.69	37.69	6,698.51	212.31	6,486.20
018-9003	Donovan Neediest Kids of All	829.98	0.00	1,500.00	0.00	0.00	2,329.98	1,000.00	1,329.98
018-9005	Berry Neediest Kids of All	181.97	0.00	1,000.00	0.00	0.00	1,181.97	500.00	681.97
018-9007	LJHS Teachers' Lounge	1,406.87	61.68	61.68	0.00	0.00	1,468.55	104.29	1,364.26
018-9009	LHS Media Center Fund	932.90	21.00	39.00	0.00	0.00	971.90	0.00	971.90
018-9010	Transportation Dept's Lounge	432.81	58.88	58.88	0.00	0.00	491.69	0.00	491.69
018-9011	Donovan Media Center	8,582.83	78.00	177.55	0.00	0.00	8,760.38	254.85	8,505.53
018-9013	Bowman Media Center	11,832.08	78.50	137.00	0.00	0.00	11,969.08	0.00	11,969.08
018-9015	LJHS Building Fund	13,019.12	500.00	500.00	121.29	121.29	13,397.83	1,496.19	11,901.64
018-9016	Camp Joy (Berry)	11,488.75	0.00	0.00	0.00	11,488.75	0.00	0.00	0.00
018-9019	Donovan Building Fund	586.14	1,980.52	2,980.52	2,941.71	4,396.06	(829.40)	4,418.15	(5,247.55)
018-9021	Bowman Building Fund - Student	29,520.35	14.86	773.56	753.88	1,221.76	29,072.15	15,419.42	13,652.73
018-9023	Berry Building Fund	4,935.41	23.65	11,525.50	3,895.26	3,950.86	12,510.05	2,007.80	10,502.25
018-9024	LHS Building Fund	11,365.00	2,605.46	5,850.24	65.36	2,409.99	14,805.25	9,964.64	4,840.61
018-9025	LHS Bridges	2,084.11	0.00	0.00	0.00	0.00	2,084.11	0.00	2,084.11
018-9027	LJHS Media Center	265.55	39.00	150.00	0.00	0.00	415.55	0.00	415.55
018-9028	Berry Media Center	4,198.32	7.84	65.67	0.00	0.00	4,263.99	1,089.70	3,174.29
018-9029	Ticket Sales Fund	6.48	0.00	0.00	0.00	0.00	6.48	0.00	6.48
018-9031	LJHS - Washington DC Trip	2,830.27	720.00	720.00	0.00	0.00	3,550.27	0.00	3,550.27
018-9032	LJHS - Harmon Civic Trust Red Ticket Program	891.37	0.00	2,000.00	0.00	0.00	2,891.37	500.00	2,391.37
018-9033	Bowman Book Program Fund	4,050.66	0.00	0.00	0.00	0.00	4,050.66	0.00	4,050.66
018-9034	Warrior Assistance Fund	1,750.00	0.00	0.00	0.00	0.00	1,750.00	0.00	1,750.00
018-9035	Technology Repair Fund	10,220.80	849.25	1,742.85	1,202.50	1,885.00	10,078.65	115.00	9,963.65
019-9002	Making Middle Schools Work Grant	315.00	0.00	0.00	0.00	0.00	315.00	0.00	315.00
019-9003	Greater Cincy Foundation Grant Learning Links	5.06	0.00	0.00	0.00	5.06	0.00	0.00	0.00
019-9005	Greater Cincy Foundation Grant Learning Links	12.18	0.00	0.00	0.00	12.18	0.00	0.00	0.00
019-9006	Warren County Board of Dev Disabilites Grant	0.00	25,000.00	25,000.00	0.00	5,360.73	19,639.27	5,360.73	14,278.54
019-9008	Donovan Economics Program Fund	107.24	0.00	0.00	0.00	107.24	0.00	0.00	0.00

Grant 019-9027 High Schools TI Grant - LJHS 019-9028 Learning Links Tech 019-9029 High Schools TI Grant - LHS 022-9000 Volleyball Tourn 022-9004 Wrestling Tourn 022-9006 Softball Tourna 022-9007 Football Tourna 022-9010 Boys Lacrosse To	s Grant 73 onovan 4,400 KS GRANT - 12 AKS LHS nicide Prevention 283 hat Work Mini 625 Grant - Career 1,296	3.33       2,500.00         0.00       0.00         2.21       0.00         3.39       0.00         5.03       0.00	2,500.00 0.00 0.00 0.00	\$ 0.00 0.00 0.00 0.00 0.00	\$ 0.00 0.00 12.21 0.00	\$ 4,811.25 2,573.33 4,400.00 0.00 283.39	\$ 0.00 2,500.00 0.00 0.00 0.00	\$ 4,811.25 73.33 4,400.00 0.00
019-9016FUSE Grant - D019-9020LEARNING LIN SENSORY BRE.019-9022Hope Squad, Su Grant019-9027High Schools TI Grant - LJHS019-9028Learning Links Tech019-9029High Schools TI Grant - LHS019-9029High Schools TI Grant - LHS022-9000Volleyball Tourn 022-9001022-9004Wrestling Tourn 022-9006022-9007Football Tourna 022-9010022-9010Boys Lacrosse T Softball Tourna 022-9010034-0000Classroom Faci .5 Mill200-9001LHS Art & Port	onovan 4,400 IKS GRANT - 12 AKS LHS nicide Prevention 283 hat Work Mini 625 Grant - Career 1,296	0.00       0.00         0.21       0.00         3.39       0.00         5.03       0.00	0.00 0.00 0.00	0.00 0.00 0.00	0.00 12.21	4,400.00 0.00	0.00 0.00	4,400.00 0.00
019-9020LEARNING LIN SENSORY BRE.019-9022Hope Squad, Su Grant019-9027High Schools TI Grant - LJHS019-9028Learning Links Tech019-9029High Schools TI Grant - LHS022-9000Volleyball Tourn 022-9001022-9004Wrestling Tourn 022-9007022-9007Football Tourna 022-9010022-9008Softball Tourna Classroom Faci .5 Mill200-9000Junior Council of LHS Art & Port	KS GRANT -12AKS LHS12nicide Prevention283hat Work Mini625Grant - Career1,296	2.21       0.00         3.39       0.00         5.03       0.00	0.00 0.00	0.00 0.00	12.21	0.00	0.00	0.00
SENSORY BRE.019-9022Hope Squad, Su Grant019-9027High Schools TI Grant - LJHS019-9028Learning Links Tech019-9029High Schools TI Grant - LHS022-9000Volleyball Tourn022-9001Boys Soccer To 022-9004022-9004Wrestling Tourn022-9007Football Tourna022-9010Boys Lacrosse T034-0000Classroom Faci .5 Mill200-9001LHS Art & Port	AKS LHS nicide Prevention 283 hat Work Mini 625 Grant - Career 1,296	3.39 0.00 5.03 0.00	0.00	0.00				
Grant 019-9027 High Schools TI Grant - LJHS 019-9028 Learning Links Tech 019-9029 High Schools TI Grant - LHS 022-9000 Volleyball Tourn 022-9001 Boys Soccer To 022-9004 Wrestling Tourn 022-9006 Softball Tourna 022-9007 Football Tourna 022-9010 Boys Lacrosse T 034-0000 Classroom Faci .5 Mill 200-9000 Junior Council of 200-9001 LHS Art & Port	hat Work Mini 625 Grant - Career 1,296	0.00 0.00			0.00	283.39	0.00	
Grant - LJHS 019-9028 Learning Links Tech 019-9029 High Schools Th Grant - LHS 022-9000 Volleyball Tourn 022-9001 Boys Soccer To 022-9004 Wrestling Tourn 022-9006 Softball Tourna 022-9007 Football Tourna 022-9010 Boys Lacrosse T 034-0000 Classroom Faci .5 Mill 200-9000 Junior Council of 200-9001 LHS Art & Port	Grant - Career 1,296		0.00				0.00	283.39
Tech019-9029High Schools Th Grant - LHS022-9000Volleyball Tourn022-9001Boys Soccer To022-9004Wrestling Tourn022-9006Softball Tourna022-9007Football Tourna022-9010Boys Lacrosse To034-0000Classroom Faci .5 Mill200-9001LHS Art & Port		0.0 0.00		0.00	0.00	625.03	0.00	625.03
Grant - LHS 022-9000 Volleyball Tourn 022-9001 Boys Soccer To 022-9004 Wrestling Tourn 022-9006 Softball Tourna 022-9007 Football Tourna 022-9010 Boys Lacrosse T 034-0000 Classroom Faci .5 Mill 200-9000 Junior Council of 200-9001 LHS Art & Port	hat Work Mini 1 000		0.00	0.00	0.00	1,296.00	0.00	1,296.00
022-9001Boys Soccer To022-9004Wrestling Tourn022-9006Softball Tourna022-9007Football Tourna022-9010Boys Lacrosse To034-0000Classroom Faci.5 Mill200-9000200-9001LHS Art & Port		0.00 0.00	0.00	0.00	0.00	1,000.00	0.00	1,000.00
022-9004Wrestling Tourn022-9006Softball Tourna022-9007Football Tourna022-9010Boys Lacrosse T034-0000Classroom Faci.5 Mill200-9000200-9001LHS Art & Port	nament Fund 3,992	2.00 0.00	0.00	0.00	0.00	3,992.00	0.00	3,992.00
022-9006Softball Tourna022-9007Football Tourna022-9010Boys Lacrosse T034-0000Classroom Faci .5 Mill200-9000Junior Council of 200-9001LHS Art & Port	urnament Fund 277	0.00	0.00	0.00	0.00	277.00	0.00	277.00
022-9007Football Tourna022-9010Boys Lacrosse T034-0000Classroom Faci.5 Mill.5 Mill200-9000Junior Council of200-9001LHS Art & Port	nament Fund 1,687	.00 0.00	0.00	0.00	1,687.00	0.00	0.00	0.00
022-9010Boys Lacrosse T034-0000Classroom Faci.5 Mill200-9000200-9001LHS Art & Port	ment Fund 559	0.00 0.00	0.00	0.00	0.00	559.00	0.00	559.00
034-0000         Classroom Faci           .5 Mill           200-9000         Junior Council of           200-9001         LHS Art & Port	ament Fund 3,280	0.00 0.00	0.00	0.00	3,280.00	0.00	0.00	0.00
.5 Mill 200-9000 Junior Council o 200-9001 LHS Art & Port	Fournament Fund 517	.00 0.00	0.00	0.00	517.00	0.00	0.00	0.00
200-9001 LHS Art & Port	lities Maintenance 995,270	232,505.04	239,454.30	302,617.02	486,638.66	748,085.96	213,983.40	534,102.56
	on World Affairs 1,339	0.06 0.00	0.00	0.00	0.00	1,339.06	0.00	1,339.06
200-9003 LHS Drama Clu	folio Club 164	.94 0.00	0.00	0.00	0.00	164.94	0.00	164.94
	b 12,474	.38 0.00	0.00	0.00	0.00	12,474.38	0.00	12,474.38
200-9004 LHS French Clu	ıb 362	0.00	0.00	0.00	0.00	362.22	0.00	362.22
200-9005 LHS Spanish Cl	ub 748	3.08 0.00	0.00	0.00	0.00	748.08	0.00	748.08
200-9006 LHS FCCLA	6,107	7.33 0.00	0.00	0.00	0.00	6,107.33	270.00	5,837.33
200-9007 LHS FBLA	3,639	0.40 0.00	0.00	1,740.00	1,740.00	1,899.40	0.00	1,899.40
200-9008 LHS National H	lonor Society 4,236	5.49 370.00	370.00	0.00	385.00	4,221.49	0.00	4,221.49
200-9011 LHS Recording	Club 646	6.89 0.00	0.00	0.00	0.00	646.89	0.00	646.89
200-9012 AFJROTC	6,215	5.06 330.00	905.00	1,325.85	1,760.78	5,359.28	661.74	4,697.54
200-9013 LJHS Student C	ouncil 8,833	0.00	0.00	0.00	0.00	8,833.40	0.00	8,833.40
200-9016 LHS Student Co	ouncil 40,671	.67 30,030.25	30,678.95	10,547.40	11,833.06	59,517.56	9,337.26	50,180.30
200-9017 LJHS Warrior P	ride Yearbook 15,397	2,477.11	2,477.11	42.84	42.84	17,831.98	157.16	17,674.82
200-9025 Key Club	1,859	0.26 0.00	0.00	0.00	0.00	1,859.26	0.00	1,859.26
200-9027 LHS Outdoor A	dventure Club 1,900	0.62 0.00	0.00	0.00	0.00	1,900.62	0.00	1,900.62
200-9029 LHS Yearbook	38,711	.12 0.00	0.00	0.00	8,074.00	30,637.12	2,160.24	28,476.88
200-9030 LJHS Spear Clu	b 1,486	6.77 0.00	0.00	0.00	0.00	1,486.77	0.00	1,486.77
200-9032 LHS Ecology Cl		0.00	0.00	0.00	0.00	393.22	0.00	393.22
200-9035 LJHS Drama Cl			105.00					04 - 0- 0-
200-9037 LJHS Renaissar Success	ub 393	0.62 485.00	485.00	0.00	740.00	31,125.62	9,560.00	21,565.62
200-9038 LHS Intramural	ub 393 ub 31,380	0.62485.000.000.00		0.00 0.00	740.00 322.84	31,125.62 (322.84)	9,560.00 400.00	21,565.62 (722.84)

2009045         LHS Science Club         536.85         0.00         0.00         0.00         0.00         536.85         0.00         536.85           2009046         LHS Cender Sexuality Alliance         897.10         0.00         0.00         0.00         0.00         0.00         0.00         0.00         0.00         0.00         0.00         0.00         0.00         22.50         0.00         0.00         0.00         0.00         0.00         0.00         22.50         0.00         0.00         0.00         0.00         22.50         0.00         0.00         0.00         0.00         22.50         0.00         0.00         0.00         0.00         22.50         0.00         0.00         0.00         22.50         0.00         22.50         0.00         0.00         0.00         22.50         0.00         20.50         20.53         20.50         20.	Full Account Code	Description	Initial Cash	MTD Received	YTD Received	MTD Expended	FYTD Expended	Fund Balance	Encumbrance	Unencumbered Balance
2009485         LHS Science Cub         538.85         0.00         0.00         0.00         0.00         538.85         0.00         538.85           2009476         LHS Conder Sexuality Alliance         B87.10         0.00         0.00         0.00         0.00         0.00         0.00         0.00         0.00         0.00         0.00         0.00         22.50         0.00         0.00         0.00         0.00         0.00         0.00         22.50         0.00         0.00         0.00         0.00         22.50         0.00         0.00         0.00         0.00         22.50         0.00         0.00         0.00         0.00         22.50         0.00         0.00         0.00         0.00         22.50         0.00         22.50         0.00         0.00         0.00         0.00         20.00         22.50         0.00         20.00         20.00         22.50         0.00         20.50<	200-9040	Daylight Prom	\$ 2,596.77	\$ 0.00	\$ 0.00	\$ 0.00	\$ 0.00	\$ 2,596.77	\$ 0.00	\$ 2,596.77
(ISA)           200-907         [JIIS Buiders' Clab         22.50         0.00         0.00         0.00         22.50         0.00         22.50           2009051         [JIIS Pop Calture Clab         247.86         0.00         0.00         0.00         0.00         247.86         0.00         247.86           2009051         LINS Hoverseq Cart         141.44         0.00         0.00         0.00         0.00         1405.33         1100.00         956.33           2009052         LINS Varzace         568.30         0.00         0.00         0.00         5.50.50         688.83         0.00         0.00         0.00         5.50.50         688.90         0.00         0.00         0.00         4.22.40         0.00         0.00         0.00         4.22.40         0.00         0.00         0.00         4.22.40         0.00         0.00         0.00         4.22.40         0.00         0.00         0.00         0.00         3.742.66         500.00         3.742.64         500.00         3.742.64         500.00         3.742.64         500.00         3.742.64         500.00         3.742.64         500.00         3.742.64         500.00         3.742.64         500.00         2.00         3.00	200-9045			0.00		0.00	0.00		0.00	536.85
2009050         LjHS proj Culture Club         247.86         0.00         0.00         0.00         247.86         0.00         247.86           2009051         LHS Brogesquad         1.102.20         0.00         0.00         96.87         1.005.33         100.00         96.83           2009054         LHS Hop Squad         568.30         0.00         0.00         0.00         366.30         0.00         568.30           2009055         LHS Class of 2024         3.671.82         0.000         0.00         3.671.82         2.000         1.571.82           2009056         HES Class of 2025         5.270.59         270.00         2.779.00         0.00         0.00         4.242.40         0.00         0.00         4.242.40         0.00         0.00         0.00         4.242.66         500.00         3.742.67           2009056         LHS Arcon Makers         60.00         0.00         0.00         60.00         0.00         4.242.66         500.00         3.742.67           2009062         LHS Brown Makers         60.00         0.00         0.00         4.243.61         4.00.00         0.00         0.00         4.243.61         500.00         3.742.61           2009063         LHS Moron Makers <td< td=""><td>200-9046</td><td></td><td>887.10</td><td>0.00</td><td>0.00</td><td>0.00</td><td>0.00</td><td>887.10</td><td>0.00</td><td>887.10</td></td<>	200-9046		887.10	0.00	0.00	0.00	0.00	887.10	0.00	887.10
2009054         I.H.S. Howarage Cart.         414.04         0.00         0.00         0.00         414.04         660.00         115 Hops Squad.         1102.20         0.00         0.00         0.00         0.00         3.671.82         0.00         0.00         0.00         0.00         5.68.30         0.00         5.68.33         0.00         5.68.33         0.00         5.68.33         0.00         5.68.33         0.00         5.68.33         0.00         5.68.33         0.00         5.68.59         4.841.65           2009057         LHS Class of 2025         5.270.59         270.00         2.779.00         0.00         0.00         4.22.40         0.00         4.22.40         0.00         4.22.40         0.00         4.22.40         0.00         4.22.40         0.00         4.22.40         0.00         4.22.40         0.00         4.22.40         0.00         4.22.40         0.00         4.22.40         0.00         4.22.40         0.00         4.22.40         0.00         4.22.40         0.00         4.22.40         0.00         4.22.40         0.00         4.22.40         0.00         4.00         0.00         0.00         0.00         0.00         0.00         0.00         0.00         0.00         0.00         0.00	200-9047	LJHS Builders' Club	22.50	0.00	0.00	0.00	0.00	22.50	0.00	22.50
200-9054         IIIS Inpe Squad         1,102.20         0.00         0.00         96.87         1,005.33         100.00         965.33           200-9055         IIIS Class of 2024         3,671.82         0.00         0.00         0.00         0.00         5,80.39         0.00         5,80.39         0.00         5,80.39         0.00         1,371.82         2,00.00         1,371.82         2,00.00         1,371.82         2,00.00         1,371.82         2,00.00         1,371.82         2,00.00         1,371.82         2,00.00         1,371.82         2,00.00         1,371.82         2,00.00         1,371.82         2,00.00         1,371.82         2,00.00         1,371.82         2,00.00         1,371.82         2,00.00         1,372.60         1,00.00         0.00         4,224.4         2,00.00         1,372.60         1,00.00         0.00         1,00.00         2,00.00         1,225.00         1,225.00         0,00.00         0,00 <t< td=""><td>200-9050</td><td>LJHS Pop Culture Club</td><td>247.86</td><td>0.00</td><td>0.00</td><td>0.00</td><td>0.00</td><td>247.86</td><td>0.00</td><td>247.86</td></t<>	200-9050	LJHS Pop Culture Club	247.86	0.00	0.00	0.00	0.00	247.86	0.00	247.86
200-9055         I,JIS Wa-Zone         568.30         0.00         0.00         0.00         0.00         568.30         0.00         558.32           200-9056         LHS Class of 2024         3.671.82         0.00         0.00         0.00         0.00         3.671.82         2.300.00         1.371.82           200-9056         LHS Class of 2025         5.270.53         270.00         2.00.00         0.00         0.00         4.24.26         0.00         4.24.26           200-9056         LHS Class of 2025         5.270.57         7.770.00         0.00         0.00         4.242.65         500.00         3.742.65           200-9060         LHS Class of 2027         873.75         790.00         790.00         777.07         777.70         1.986.05         0.00         1.086.05           200-9061         LHS Class of 2028         0.00         1.325.00         900.00         0.00         4.201.27         700.00         4.201.27         700.00         4.201.23         700.00         4.201.23         700.00         4.201.23         700.00         4.201.23         700.00         4.201.23         700.00         4.201.23         700.00         4.201.50         4.201.50         4.201.50         4.201.50         4.201.50         4.201.50 <td>200-9051</td> <td>LHS Beverage Cart</td> <td>414.04</td> <td>0.00</td> <td>0.00</td> <td>0.00</td> <td>0.00</td> <td>414.04</td> <td>600.00</td> <td>(185.96)</td>	200-9051	LHS Beverage Cart	414.04	0.00	0.00	0.00	0.00	414.04	600.00	(185.96)
200-0055         I.HS Class of 2024         3.671.82         0.00         0.00         0.00         3.671.82         2.00.00         1.771.82           200-0057         I.HS Class of 2025         5.270.53         5.270.53         270.00         0.00         0.00         0.00         6.00         0.00         4.24.40         0.00         0.00         0.00         4.22.40         0.00         4.22.40         0.00         4.22.40         0.00         4.22.40         0.00         4.22.40         0.00         4.22.40         0.00         4.22.40         0.00         4.22.40         0.00         4.22.40         0.00         4.22.40         0.00         4.22.40         0.00         4.22.40         0.00         4.22.40         0.00         4.22.40         0.00         4.20.40         0.00         0.00         0.00         0.00         0.00         0.00         0.00         0.00         4.20.00	200-9054	LHS Hope Squad	1,102.20	0.00	0.00	96.87	96.87	1,005.33	100.00	905.33
2009057         LHS Class of 2025         5.270.59         270.00         0.00         0.00         0.540.59         6688.90         4.841.66           200-9058         Hars Class of 2026         1.463.66         279.00         0.00         0.00         4.224.00         0.00         4.224.00         0.00         4.224.00         0.00         4.224.06         500.00         3.772.56           200-9060         LHS Class of 2027         873.75         790.00         7.790.00         0.00         4.224.06         500.00         4.00         0.00         4.204.06         0.00         0	200-9055	LJHS WarZone	568.30	0.00	0.00	0.00	0.00	568.30	0.00	568.30
2009058         Berry Student Council         422.40         0.00         0.00         0.00         422.40         0.00         422.42           2009060         LHS Class of 2026         1.463.66         279.00         0.00         0.00         4.21.66         500.00         3.742.66           2009060         LHS Class of 2027         873.75         790.00         700.00         577.70         577.70         1.066.05         0.00         1.066.05           2009063         LHS Class of 2027         873.75         790.00         1.325.00         900.00         0.00         425.00           2009063         LHS Class of 2028         0.00         1.325.00         900.00         0.00         4.82.122         700.00         4.121.23           2009063         Unior Varisity Winter Guard         3.995.22         626.00         0.00         0.00         2.704.57         700.00         2.001.63           300-9404         LHS Drumine         5.100.34         0.00         1.4031.00         0.00         0.00         2.704.57         700.00         2.001.63           300-9406         Orchestra         5.100.34         1.00.01         1.4031.00         0.00         0.00         6.233.30         146.633.31         (84.2994.1)	200-9056	LHS Class of 2024	3,671.82	0.00	0.00	0.00	0.00	3,671.82	2,300.00	1,371.82
2009059       LHS Class of 2026       1,463.66       279.00       2,779.00       0.00       0.00       4,242.66       500.00       3,742.66         2009061       LHS Class of 2027       873.75       790.00       790.00       777.70       757.70       1,066.05       0.00	200-9057	LHS Class of 2025	5,270.59	270.00	270.00	0.00	0.00	5,540.59	698.90	4,841.69
200-9060         LHS Maroon Makers         66.00         0.00         0.00         0.00         66.00         0.00         66.00           200-9061         LHS Class of 2027         873.75         790.00         790.00         577.70         577.70         1,086.05         0.00         1,086.05           200-9063         LHS Class of 2028         0.00         1,325.00         900.00         0.00         0.00         0.00         0.00         0.00         0.00         0.00         0.00         0.00         0.00         1.035.00         0.000         1.035.00         103.00         103.00         2,740.57         700.00         2,040.57           300-9404         LHS Drumine         5,100.34         0.00         0.00         103.50         103.50         4,996.84         2,915.00         2,040.57           300-9406         Orchestra         5,327.68         14,031.00         14,001         0.00         103.50         119.63.33         164.63.31         (84,294.41)           300-9506         LHS Athletic Department         19,245.07         160.00         1.000         0.00         0.00         1,510.06         14.91.1           300-9513         Indoor Track & Field         1,731.00         0.00         0.00         0.00	200-9058	Berry Student Council	422.40	0.00	0.00	0.00	0.00	422.40	0.00	422.40
200-9061         IHS Class of 2027         873.75         790.00         577.70         577.70         1.086.05         0.00         1.086.05           200-9062         IHS Class of 2028         0.00         1.325.00         900.00         900.00         425.00         300.00         425.00         300.00         300.00         300.00         300.00         300.00         300.00         300.00         300.00         300.00         300.00         425.00         300.00         300.00         300.00         300.00         300.00         300.00         425.00         300.00         300.00         425.00         300.00         300.00         425.00         300.00         300.00         425.00         300.00         300.00         425.00         300.00         300.00         425.00         300.00         300.00         300.00         300.00         425.00         300.00         300.00         300.00         1.325.00         300.00         300.00         300.00         300.00         1.355.00         300.00         300.00         1.355.00         300.00         1.355.00         1.355.00         1.355.00         1.356.37.30         1.466.33.31         1.919.16.11         300.00         1.360.37.30         6.17.67         1.800.00         1.350.00         1.350.00	200-9059	LHS Class of 2026	1,463.66	279.00	2,779.00	0.00	0.00	4,242.66	500.00	3,742.66
200-9061         IHS Class of 2027         873.75         790.00         577.70         577.70         1.086.05         0.00         1.086.05           200-9062         IHS Class of 2028         0.00         1.325.00         900.00         900.00         425.00         300.00         425.00         300.00         300.00         300.00         300.00         300.00         300.00         300.00         300.00         300.00         300.00         425.00         300.00         300.00         300.00         300.00         300.00         300.00         425.00         300.00         300.00         425.00         300.00         300.00         425.00         300.00         300.00         425.00         300.00         300.00         425.00         300.00         300.00         425.00         300.00         300.00         300.00         300.00         425.00         300.00         300.00         300.00         1.325.00         300.00         300.00         300.00         300.00         1.355.00         300.00         300.00         1.355.00         300.00         1.355.00         1.355.00         1.355.00         1.356.37.30         1.466.33.31         1.919.16.11         300.00         1.360.37.30         6.17.67         1.800.00         1.350.00         1.350.00		LHS Maroon Makers					0.00			60.00
200-9062         LHS Class of 2028         0.00         1,325.00         900.00         900.00         425.00         0.00         425.00           200-9063         LHS Business Academy         0.00         0.00         0.00         0.00         0.00         0.00         0.00         0.00         0.00         0.00         425.00         (300.00           300-9402         Junior Varsity Winter Guard         2,740.57         0.00         0.00         0.00         103.50         4.961.82         2,740.57         700.00         2,040.53           300-9404         LHS Drumline         5.132.68         14.0310         14.031.00         100.00         158.83         19,199.85         23.37.4         19,176.11           300-9500         LHS Athletic Department         19,094.32         75,078.91         179,276.91         39,171.11         136,037.33         62,333.90         146,633.31         (84,299.41)           300-9505         LHS Cablerin's Council         419.16         0.00         0.00         0.00         0.00         145.00         51.06         390.711.1         136,037.33         62,333.90         146,633.31         (84,299.41)           300-9515         LHS Athletic Department         12,960.4         7,577.89         153,26.97         4		LHS Class of 2027								1,086.05
200-9063         LHS Business Academy         0.00         0					1,325.00	900.00	900.00			
300-9401         Varsity Winter Guard         3.995.22         626.00         826.00         0.00         0.00         4.821.22         700.00         4.4121.22           300-9402         Junior Varsity Winter Guard         2,740.57         0.00         0.00         0.00         0.00         2,740.57         700.00         2,040.57           300-9406         Orchestra         5,327.68         14,031.00         0.00         103.50         19.66.84         2,915.00         2,081.84           300-9500         LHS Athletic Department         19.094.32         75,078.91         179,276.91         39,171.11         136037.33         62,333.90         146,633.31         (84,299.41)           300-9506         Boys Club Volleyball         6,757.67         160.00         0.00         0.00         0.00         1,731.00         0.00         1,917.61           300-9513         Indoor Track & Field         1,731.00         0.00         0.00         0.00         1,731.00         1,800.00         2,810.00         2,810.00         2,810.00         2,810.00         2,810.00         2,810.00         2,810.00         2,810.00         2,810.00         2,810.00         2,810.00         2,810.00         2,810.00         2,810.00         2,810.00         2,810.00         2,810.00										
300-9402       Junior Varsity Winter Guard       2,740.57       0.00       0.00       0.00       0.00       2,740.57       700.00       2,040.57         300-9404       LHS Drumine       5,100.34       0.00       0.00       103.50       4,996.84       2,915.00       2,046.84         300-9406       Orchestra       5,327.68       14,031.00       14,031.00       0.00       158.83       19.198.85       23.74       19.176.11         300-9505       LHS Athletic Department       19.094.32       75,078.91       179,276.91       39.171.11       136,037.33       62,333.90       146,633.31       (84,299.41)         300-9505       LHS Captain's Council       419.16       0.00       0.00       0.00       0.00       419.16       0.00       150.00       22.33.90       146,633.31       (84,299.41)         300-9515       LHS Athletic Department       12,496.04       7,527.89       15,326.97       4,026.59       18,421.10       9,401.91       8,510.06       891.68         300-9515       LHS Athletic Concessions       855.06       0.00       0.00       614.00       614.00       228.01       228.01       228.01       228.01       228.01       228.01       228.01       228.01       22.00.00       7,54.97										
300-9404LHS Drumline5,100.340.000.00103.50103.504.996.842,915.002,081.84300-9406Orchestra5,327.6814,031.0014,031.000.00158.8319199.8523.7419,176.11300-9505LHS Athletic Department19,094.3275,078.91179,276.9139,171.11136,037.3362,033.90146,633.31(84,299.41)300-9506Boys Club Volleyball6,757.67160.000.000.000.00419.160.0071.67300-9513Indoor Track & Field1,731.000.000.000.000.001,500.00231.00300-9514LJHS Athletic Concessions855.080.000.000.00855.080.000.00300-9516LHS Dance Team842.010.000.00614.00228.01228.010.00300-9517LHS Warrior Stack8,595.670.000.000.001,017.607,578.070.007,549.70300-9516LHS Dance Team842.010.000.000.001,017.607,58.070.007,549.700.00300-9517LHS Markin Stack8,595.670.000.000.001,017.607,58.070.007,549.700.00300-9516LHS Dance Team842.010.000.000.001,017.607,54.970.007,549.700.00300-9517LHS Markin Services7,36.31.50.000.006,595.5324,161.7849,471.37								-		
300-9406Orchestra5,327.6814,031.0014,031.000.00158.8319,199.8523.7419,176.11300-9500LHS Athletic Department19,094.3275,078.91179,276.9139,171.11136,037.3362,33.30146,633.31(84,299.41)300-9505LHS Captain's Council419.160.000.000.000.0069,17.671,800.005,117.67300-9516Boys Club Volleyball6,757.67160.00160.000.000.006,917.671,800.005,117.65300-9514LHS Athletic Department12,496.047,227.8915,326.974,026.5918,421.109,401.918,510.06893.65300-9515LHS Athletic Concessions855.080.000.000.00614.00228.01228.010.000.00300-9517LHS Baseball Team - Historical7,549.700.000.000.000.007,549.700.007,578.07300-9513LHS Baseball Team - Historical7,549.700.000.000.000.007,549.700.007,578.07300-9517LHS Warrior Stack8,595.670.000.000.000.007,549.700.007,578.070.007,578.07300-9524LHS Baseball Team - Historical7,549.700.000.000.000.007,549.700.007,549.700.00300-954S. Francis Auxiliary Services73,633.150.000.006,595.5324,161.7849,471.374,573.97 <td></td>										
300-9500LHS Athletic Department19,094.3275,078.91179,276.9139,171.11136,037.3362,333.90146,633.31(84,299.41)300-9505LHS Captain's Council419.160.000.000.000.00419.160.00419.16300-9506Boys Club Volleyball6,757.67160.00160.000.000.006,917.671,800.00231.00300-9514LJHS Athletic Department12,496.047,527.8915,326.974,026.5918,421.109,401.918,510.06891.85300-9515LHS Dance Team842.010.000.000.00614.00228.01228.010.00300-9516LHS Warrior Stack8,595.670.000.006.001,017.607,578.070.007,578.07300-9517LHS Baseball Team - Historical7,549.700.000.000.001,017.607,578.070.007,549.70300-9518LHS Baseball Team - Historical7,549.700.000.000.001,017.607,578.070.007,549.70300-9519LHS Baseball Team - Historical7,549.700.000.000.001,017.607,549.700.007,549.70300-9519LHS Baseball Team - Historical7,549.700.000.001,017.613,327.685,748.1649.0792,601.88401-9024St. Francis Auxiliary Services0.0018.642,724.5969.60223.752,500.8469.602,431.24401-9125Le										
300-9505LHS Captain's Council419.160.000.000.000.00419.160.00419.16300-9506Boys Club Volleyball6,757.67160.00160.000.000.006,917.671,800.005,117.67300-9513Indoor Track & Field1,731.000.000.000.000.001,731.001,500.00221.00300-9514LJHS Athletic Department12,496.047,527.8915,326.974,026.5918,421.109,401.918,510.06891.85300-9515LJHS Athletic Concessions855.080.000.000.00855.080.000.000.00300-9516LHS Dance Team842.010.000.00614.00228.010.007,549.70300-9517LHS Baseball Team - Historical7,549.700.000.000.000.007,549.700.007,549.70300-9517LHS Baseball Team - Historical7,549.700.000.000.000.007,549.700.007,549.70401-9024St. Francis Auxiliary Services73,633.150.000.006,595.5324,161.7849,471.374,573.9744,897.40401-9025St. Francis Auxiliary Services73,633.150.000.001,065.513,327.685,748.16497.095,251.07401-9125Lebanon United Methodist Kinder9,075.840.000.001,065.513,327.685,748.16497.095,251.07401-9125Lebanon United Methodist Kinder <t< td=""><td></td><td></td><td></td><td></td><td></td><td></td><td></td><td></td><td></td><td></td></t<>										
300-9506Boys Club Volleyball6,757.67160.00160.000.000.000.006,917.671,800.005,117.67300-9513Indoor Track & Field1,731.000.000.000.000.000.001,731.001,500.00231.00300-9514LJHS Athletic Department12,496.047,527.8915,326.974,026.5918,421.109,401.918,510.06891.85300-9515LJHS Athletic Concessions855.080.000.00614.00614.00228.010.00300-9517LHS Dance Team842.010.000.00614.00614.00228.010.00300-9517LHS Warrior Stack8,595.670.000.000.001,017.607,578.070.007,578.07300-9993LHS Baseball Team - Historical Scietty7,549.700.000.000.000.000.007,549.700.007,549.70401-9024St. Francis Auxiliary Services73,633.150.000.006,595.5324,161.7849,471.374,573.9744,897.40401-9025St. Francis Auxiliary Services0.00170.5639,476.807,910.8113,457.9126,018.890.0026,018.85401-9124Lebanon United Methodist9,075.840.000.001,065.513,327.685,748.16497.095,251.07401-9125Lebanon United Methodist Kinder0.0018.642,724.5969.60223.752,500.8469.602,431.24401-922		-								
300-9513Indoor Track & Field1,731.000.000.000.000.001,731.001,500.00231.00300-9514LJHS Athletic Department12,496.047,527.8915,326.974,026.5918,421.109,401.918,510.06891.85300-9515LJHS Athletic Concessions855.080.000.000.00855.080.000.00300-9516LHS Dance Team842.010.000.00614.00614.00228.01228.010.00300-9517LHS Warrior Stack8,595.670.000.000.001,761.077,540.70.007,578.07300-993LHS Baseball Team - Historical Society7,549.700.000.000.000.007,549.700.007,549.70401-9024St. Francis Auxiliary Services FY2473,633.150.000.006,595.5324,161.7849,471.374,573.9744,897.40401-9025St. Francis Auxiliary Services FY240.00170.5639,476.807,910.8113,457.9126,018.890.0026,018.89401-9124Lebanon United Methodist 		_								
300-9514LJHS Athletic Department12,496.047,527.8915,326.974,026.5918,421.109,401.918,510.06891.85300-9515LJHS Athletic Concessions855.080.000.000.00855.080.000.000.00300-9516LHS Dance Team842.010.000.00614.00614.00228.01228.010.00300-9517LHS Warrior Stack8,595.670.000.000.001,017.607,578.070.007,578.07300-9993LHS Baseball Team - Historical Society7,549.700.000.000.000.000.007,549.700.007,549.70401-9024St. Francis Auxiliary Services FY2473,633.150.000.006,595.5324,161.7849,471.374,573.9744,897.40401-9025St. Francis Auxiliary Services0.00170.5639,476.807,910.8113,457.9126,018.890.0026,018.89401-9124Lebanon United Methodist FY259,075.840.000.001,065.513,327.685,748.16497.095,251.07401-9125Lebanon United Methodist Kinder FY250.0018.642,724.5969.60223.752,500.8469.602,431.24401-9124Lebanon Christian Auxiliary Services FY24102,373.440.000.00388.8122,036.2180,337.231,631.0678,706.17401-9225Lebanon Christian Auxiliary Services FY250.00224.25111,555.7154,43										
300-9515LJHS Athletic Concessions855.080.000.000.00855.080.000.00300-9516LHS Dance Team842.010.000.00614.00614.00228.01228.01228.01300-9517LHS Warrior Stack8,595.670.000.000.001,017.607,578.070.007,578.07300-9993LHS Baseball Team - Historical7,549.700.000.000.000.007,549.700.007,549.70401-9024St. Francis Auxiliary Services73,633.150.000.006,595.5324,161.7849,471.374,573.9744,897.40401-9025St. Francis Auxiliary Services0.00170.5639,476.807,910.8113,457.9126,018.890.0026,018.89401-9024Lebanon United Methodist9,075.840.000.001,005.513,327.685,748.16497.095,251.07401-9125Lebanon United Methodist Kinder0.0018.642,724.5969.60223.752,500.8469.602,431.24401-9224Lebanon Christian Auxiliary102,373.440.000.00388.8122,036.2180,337.231,631.0678,706.17401-9225Lebanon Christian Auxiliary0.00224.25111,555.7154,432.3492,639.1818,916.5318,951.00(34.47)401-9225Lebanon Christian Auxiliary0.00224.25111,555.7154,432.3492,639.1818,916.5318,951.00(34.47) <td></td>										
300-9516LHS Dance Team842.010.000.00614.00614.00228.01228.01228.010.00300-9517LHS Warrior Stack8,595.670.000.000.001,017.607,578.070.007,578.07300-9993LHS Baseball Team - Historical7,549.700.000.000.000.007,549.700.007,549.70300-9993LHS Baseball Team - Historical7,549.700.000.000.000.007,549.700.007,549.70401-9024St. Francis Auxiliary Services73,633.150.000.006,595.5324,161.7849,471.374,573.9744,897.40401-9025St. Francis Auxiliary Services0.00170.5639,476.807,910.8113,457.9126,018.890.0026,018.89401-9124Lebanon United Methodist9,075.840.000.001,065.513,327.685,748.16497.095,251.07401-9125Lebanon United Methodist Kinder0.0018.642,724.5969.60223.752,500.8469.602,431.24401-9224Lebanon Christian Auxiliary102,373.440.000.00388.8122,036.2180,337.231,631.0678,706.17401-9225Lebanon Christian Auxiliary0.00224.25111,555.7154,432.3492,639.1818,916.5318,951.00(34.47)401-9225Lebanon Christian Auxiliary0.00224.25111,555.7154,432.3492,639.1818,916.5318,951.00<										
300-9517       LHS Warrior Stack       8,595.67       0.00       0.00       1,017.60       7,578.07       0.00       7,578.07         300-9993       LHS Baseball Team - Historical Society       7,549.70       0.00       0.00       0.00       0.00       7,549.70       0.00       7,549.70         401-9024       Sr. Francis Auxiliary Services FY24       73,633.15       0.00       0.00       6,595.53       24,161.78       49,471.37       4,573.97       44,897.40         401-9025       St. Francis Auxiliary Services FY25       0.00       170.56       39,476.80       7,910.81       13,457.91       26,018.89       0.00       26,018.89       0.00       26,018.89       0.00       26,018.89       0.00       26,018.89       0.00       26,018.89       0.00       26,018.89       0.00       26,018.89       0.00       26,018.89       0.00       26,018.89       0.00       26,018.89       0.00       26,018.89       0.00       26,018.89       0.00       26,018.89       0.00       26,018.89       0.00       26,018.89       0.00       26,018.89       0.00       26,018.89       2,000.84       497.09       2,521.07       2,401.92       2,500.84       69,60       2,431.24       2,431.24       2,724.59       69,60       223.75       <										
300-993       LHS Baseball Team - Historical       7,549.70       0.00       0.00       0.00       7,549.70       0.00       7,549.70         401-9024       St. Francis Auxiliary Services       73,633.15       0.00       0.00       6,595.53       24,161.78       49,471.37       4,573.97       44,897.40         401-9025       St. Francis Auxiliary Services       0.00       170.56       39,476.80       7,910.81       13,457.91       26,018.89       0.00       26,018.89         401-9124       Lebanon United Methodist       9,075.84       0.00       0.00       1,065.51       3,327.68       5,748.16       497.09       5,251.07         401-9125       Lebanon United Methodist Kinder       0.00       18.64       2,724.59       69.60       223.75       2,500.84       69.60       2,431.24         401-9224       Lebanon United Methodist Kinder       0.00       18.64       2,724.59       69.60       223.75       2,500.84       69.60       2,431.24         401-9224       Lebanon Christian Auxiliary       102,373.44       0.00       0.00       388.81       22,036.21       80,337.23       1,631.06       78,706.17         401-9225       Lebanon Christian Auxiliary       0.00       224.25       111,555.71       54,432.34										
Society										
401-9024       St. Francis Auxiliary Services       73,633.15       0.00       0.00       6,595.53       24,161.78       49,471.37       4,573.97       44,897.40         401-9025       St. Francis Auxiliary Services       0.00       170.56       39,476.80       7,910.81       13,457.91       26,018.89       0.00       26,018.89         401-9124       Lebanon United Methodist       9,075.84       0.00       0.00       1,065.51       3,327.68       5,748.16       497.09       5,251.07         401-9125       Lebanon United Methodist Kinder       0.00       18.64       2,724.59       69.60       223.75       2,500.84       69.60       2,431.24         401-9224       Lebanon Christian Auxiliary       102,373.44       0.00       0.00       388.81       22,036.21       80,337.23       1,631.06       78,706.17         401-9225       Lebanon Christian Auxiliary       0.00       224.25       111,555.71       54,432.34       92,639.18       18,916.53       18,951.00       (34.47)	300-3333		7,545.70	0.00	0.00	0.00	0.00	7,549.70	0.00	7,549.70
FY25       401-9124       Lebanon United Methodist       9,075.84       0.00       0.00       1,065.51       3,327.68       5,748.16       497.09       5,251.07         401-9125       Lebanon United Methodist Kinder       0.00       18.64       2,724.59       69.60       223.75       2,500.84       69.60       2,431.24         401-9224       Lebanon Christian Auxiliary       102,373.44       0.00       0.00       388.81       22,036.21       80,337.23       1,631.06       78,706.17         401-9225       Lebanon Christian Auxiliary       0.00       224.25       111,555.71       54,432.34       92,639.18       18,916.53       18,951.00       (34.47)	401-9024	St. Francis Auxiliary Services	73,633.15	0.00	0.00	6,595.53	24,161.78	49,471.37	4,573.97	44,897.40
401-9124       Lebanon United Methodist       9,075.84       0.00       0.00       1,065.51       3,327.68       5,748.16       497.09       5,251.07         401-9125       Lebanon United Methodist Kinder       0.00       18.64       2,724.59       69.60       223.75       2,500.84       69.60       2,431.24         401-9224       Lebanon Christian Auxiliary       102,373.44       0.00       0.00       388.81       22,036.21       80,337.23       1,631.06       78,706.17         401-9225       Lebanon Christian Auxiliary       0.00       224.25       111,555.71       54,432.34       92,639.18       18,916.53       18,951.00       (34.47)	401-9025		0.00	170.56	39,476.80	7,910.81	13,457.91	26,018.89	0.00	26,018.89
401-9125       Lebanon United Methodist Kinder       0.00       18.64       2,724.59       69.60       223.75       2,500.84       69.60       2,431.24         401-9224       Lebanon Christian Auxiliary       102,373.44       0.00       0.00       388.81       22,036.21       80,337.23       1,631.06       78,706.17         401-9225       Lebanon Christian Auxiliary       0.00       224.25       111,555.71       54,432.34       92,639.18       18,916.53       18,951.00       (34.47)	401-9124	Lebanon United Methodist	9,075.84	0.00	0.00	1,065.51	3,327.68	5,748.16	497.09	5,251.07
Services FY24         0.00         224.25         111,555.71         54,432.34         92,639.18         18,916.53         18,951.00         (34.47)           401-9225         Services FY25         Serv	401-9125	Lebanon United Methodist Kinder	0.00	18.64	2,724.59	69.60	223.75	2,500.84	69.60	2,431.24
401-9225         Lebanon Christian Auxiliary         0.00         224.25         111,555.71         54,432.34         92,639.18         18,916.53         18,951.00         (34.47)           Services FY25	401-9224	Lebanon Christian Auxiliary	102,373.44	0.00	0.00	388.81	22,036.21	80,337.23	1,631.06	78,706.17
	401-9225	Lebanon Christian Auxiliary	0.00	224.25	111,555.71	54,432.34	92,639.18	18,916.53	18,951.00	(34.47)
	451-9024		9,705.24	0.00	0.00	0.00	0.00	9,705.24	9,700.00	5.24

Full Account Code	Description	Initial Cash	MTD Received	FYTD Received	MTD Expended	FYTD Expended	Fund Balance	Encumbrance	Unencumbered Balance
451-9025	FY 25 Network Subsidy	\$ 0.00	\$ 0.00	\$ 0.00	\$ 0.00	\$ 0.00	\$ 0.00	\$ 8,833.00	\$ (8,833.00)
467-9020	Student Wellness and Success Fund	93,976.81	0.00	0.00	6,246.85	37,433.55	56,543.26	0.00	56,543.26
499-9020	School Safety Grant	11,361.25	0.00	0.00	2,711.25	11,361.25	0.00	0.00	0.00
499-9025	School Safety Grant OH BWC FY 25	0.00	0.00	0.00	0.00	0.00	0.00	35,979.60	(35,979.60)
499-9124	Parent Mentor Grant FY 24	(15.42)	0.00	4,899.09	0.00	4,883.67	0.00	0.00	0.00
499-9125	Parent Mentor Grant FY 25	0.00	0.00	0.00	2,206.16	3,485.07	(3,485.07)	0.00	(3,485.07)
499-9224	Skills Trainer Project Grant FY24	(11,400.00)	0.00	11,400.00	0.00	0.00	0.00	0.00	0.00
499-9225	Skills Trainer Project Grant FY25	0.00	0.00	0.00	0.00	0.00	0.00	0.00	0.00
499-9424	OH Attorney General School_Law Enfor Technology Grant FY24	30,000.00	0.00	0.00	0.00	0.00	30,000.00	0.00	30,000.00
499-9524	OH Attorney General School Safety Grant FY24	22,744.69	0.00	0.00	22,744.69	22,744.69	0.00	0.00	0.00
507-9123	ESSER ARP Grant Funds (COVID) - FY23	0.00	0.00	0.00	74,402.61	74,402.61	(74,402.61)	0.00	(74,402.61)
516-9024	IDEA, PART B FY 24	(79,346.53)	0.00	195,146.86	1,864.21	228,644.02	(112,843.69)	8,350.00	(121,193.69)
516-9025	IDEA, PART B FY 25	0.00	0.00	0.00	114,549.98	114,549.98	(114,549.98)	0.00	(114,549.98)
536-9025	Title I Supplemental School Impr - Stimulus A	0.00	0.00	0.00	0.00	0.00	0.00	95,500.00	(95,500.00)
551-9024	Title III, LEP FY 24	(360.38)	0.00	1,081.14	71.95	1,513.47	(792.71)	0.00	(792.71)
551-9025	Title III, LEP FY 25	0.00	0.00	0.00	648.81	648.81	(648.81)	0.00	(648.81)
572-9024	TITLE I FY 24	(98,207.01)	0.00	159,679.76	42,365.81	174,928.61	(113,455.86)	800.00	(114,255.86)
572-9025	TITLE I FY 25	0.00	13,600.56	13,600.56	22,056.95	22,140.97	(8,540.41)	3,445.26	(11,985.67)
572-9125	Expanding Opportunities Grant FY25	0.00	0.00	0.00	41,600.00	41,600.00	(41,600.00)	0.00	(41,600.00)
584-9024	Title IV-A Student Support & Acad. Enrich.	(24,000.00)	(8,111.01)	24,000.00	734.53	7,609.53	(7,609.53)	0.00	(7,609.53)
584-9025	Title IV-A Student Support & Acad. Enrich.	0.00	0.00	0.00	413.29	413.29	(413.29)	0.00	(413.29)
587-9024	IDEA, Early Childhood Education FY 24	(1,788.55)	0.00	1,788.55	0.00	0.00	0.00	0.00	0.00
590-9024	TITLE II-A FY 24	0.00	0.00	20,097.21	0.00	20,097.21	0.00	0.00	0.00
590-9025	TITLE II-A FY 25	0.00	8,111.01	21,711.57	13,600.56	13,600.56	8,111.01	0.00	8,111.01
599-9023	School Safety Grant OFCC FY23	88,776.44	0.00	0.00	88,131.44	88,776.44	0.00	0.00	0.00
<b>Grand Total</b>			\$ 8,496,126.15		\$ 8,087,831.98	\$	\$	\$	\$
		43,325,691.38		30,443,390.55		21,959,598.94	51,809,482.99	13,109,037.81	38,700,445.18

<b>Reference Number</b>	Check Number Type Date	Name	Vendor # Status	Reconcile Date	Void Date Amount
50192	191683 ACCOUNTS_PAYA 9/26/2024 BLE	ASHLEE FENCE ENTERPRISES, INC.	11089 OUTSTANDING		\$ 2,745.96
50179	191684 ACCOUNTS_PAYA  9/26/2024 BLE	INSTITUTE FOR EDUCATIONAL	20236 OUTSTANDING		590.00
49947	191429 ACCOUNTS_PAYA 9/13/2024 BLE	BECKMAN ENVIRONMENTA L	20330 RECONCILED	9/30/2024	133.10
50123	191685 ACCOUNTS_PAYA  9/26/2024 BLE	BLICK ART MATERIALS	20520 OUTSTANDING		5,292.19
49783	191344 ACCOUNTS_PAYA  9/9/2024 BLE	BRAINPOP, LLC	20804 RECONCILED	9/30/2024	4,095.00
49785	191345 ACCOUNTS_PAYA  9/9/2024 BLE	BSN SPORTS , LLC	20920 RECONCILED	9/30/2024	136.00
49838	191430 ACCOUNTS_PAYA 9/13/2024 BLE	BSN SPORTS , LLC	20920 RECONCILED	9/30/2024	3,336.98
50049	191574 ACCOUNTS_PAYA  9/20/2024 BLE	BSN SPORTS , LLC	20920 RECONCILED	9/30/2024	478.80
50134	191686 ACCOUNTS_PAYA  9/26/2024 BLE	BSN SPORTS , LLC	20920 OUTSTANDING		400.00
49901	191431 ACCOUNTS_PAYA  9/13/2024 BLE	BUCKEYE POWER SALES CO. INC.	20934 RECONCILED	9/30/2024	60.00
50124	191687 ACCOUNTS_PAYA  9/26/2024 BLE	BUCKEYE POWER SALES CO. INC.	20934 OUTSTANDING		659.29
49967	191432 ACCOUNTS_PAYA 9/13/2024 BLE	BROOKS; MARGARET JO	20992 RECONCILED	9/30/2024	63.11
49970	191433 ACCOUNTS_PAYA 9/13/2024 BLE	BUTLER; SCOTT	21137 RECONCILED	9/30/2024	60.15
49845	191434 ACCOUNTS_PAYA 9/13/2024 BLE	CDW GOVERNMENT INC.	30015 RECONCILED	9/30/2024	17,504.15
49997	191575 ACCOUNTS_PAYA  9/20/2024 BLE	CDW GOVERNMENT INC.	30015 OUTSTANDING		2,859.01
49976	191435 ACCOUNTS_PAYA  9/13/2024 BLE	CALLAHAN; RANDY	30048 RECONCILED	9/30/2024	10.72
50137	191688 ACCOUNTS_PAYA 9/26/2024 BLE	CAROLINA BIOLOGICAL SUPPLY CO.	30187 OUTSTANDING		1,826.33
49771	191346 ACCOUNTS_PAYA  9/9/2024 BLE	CEDARVILLE UNIVERSITY	30293 RECONCILED	9/30/2024	712.85
49812	191347 ACCOUNTS_PAYA  9/9/2024 BLE	DUKE ENERGY PAYMENT PROCESSING	30760 RECONCILED	9/30/2024	458.94
49891	191436 ACCOUNTS_PAYA  9/13/2024 BLE	DUKE ENERGY PAYMENT PROCESSING	30760 RECONCILED	9/30/2024	1,345.96
50175	191689 ACCOUNTS_PAYA 9/26/2024	DUKE ENERGY	30760 OUTSTANDING		144.10

<b>Reference Number</b> Chec	k Number Type Date	Name	Vendor # Status	Reconcile Date Void Date	Amount
	BLE	PAYMENT PROCESSING			
49775	191348 ACCOUNTS_PAYA  9/9/2024 BLE	CINTAS	30810 RECONCILED	9/30/2024	\$ 131.46
50067	191576 ACCOUNTS_PAYA  9/20/2024 BLE	CINTAS	30810 RECONCILED	9/30/2024	131.46
50162	191690 ACCOUNTS_PAYA 9/26/2024 BLE	CINTAS	30810 OUTSTANDING		131.46
50104	191691 ACCOUNTS_PAYA 9/26/2024 BLE	THE CITY OF LEBANON	30840 OUTSTANDING		56,496.51
49938	191437 ACCOUNTS_PAYA 9/13/2024 BLE	THE CITY OF LEBANON	30841 RECONCILED	9/30/2024	910.00
50102	191692 ACCOUNTS_PAYA 9/26/2024 BLE	THE CITY OF LEBANON	30841 OUTSTANDING		1,300.00
50088	191577 ACCOUNTS_PAYA 9/20/2024 BLE	CORPORATE DOCUMENT SOLUTIONS	31381 OUTSTANDING		217.16
50185	191693 ACCOUNTS_PAYA  9/26/2024 BLE	CORPORATE DOCUMENT SOLUTIONS	31381 OUTSTANDING		241.61
49802	191349 ACCOUNTS_PAYA  9/9/2024 BLE	CULLIGAN OF FAIRBORN	31760 RECONCILED	9/30/2024	81.96
49865	191438 ACCOUNTS_PAYA 9/13/2024 BLE	CULLIGAN OF FAIRBORN	31760 RECONCILED	9/30/2024	126.63
49959	191439 ACCOUNTS_PAYA 9/13/2024 BLE	DALTON; BRIAN	40055 RECONCILED	9/30/2024	32.89
49849	191440 ACCOUNTS_PAYA 9/13/2024 BLE	DELL MARKETING L.P.	40323 RECONCILED	9/30/2024	979.45
50034	191578 ACCOUNTS_PAYA 9/20/2024 BLE	DELL MARKETING L.P.	40323 RECONCILED	9/30/2024	2,973.43
49928	191441 ACCOUNTS_PAYA 9/13/2024 BLE	DEMCO INC.	40352 RECONCILED	9/30/2024	45.45
50174	191694 ACCOUNTS_PAYA 9/26/2024 BLE	DEMCO INC.	40352 OUTSTANDING		158.13
49926	191442 ACCOUNTS_PAYA 9/13/2024 BLE	DISCOVERY EDUCATION INC.	40510 RECONCILED	9/30/2024	1,950.00
49820	191350 ACCOUNTS_PAYA 9/9/2024 BLE	U.S. BANK	50555 RECONCILED	9/30/2024	1,393.04
49934	191443 ACCOUNTS_PAYA 9/13/2024 BLE	U.S. BANK	50555 RECONCILED	9/30/2024	134.85
49821	191351 ACCOUNTS_PAYA 9/9/2024 BLE	ENNIS BRITTON CO, LPA	50660 RECONCILED	9/30/2024	2,872.20
50002	191579 ACCOUNTS_PAYA 9/20/2024 BLE	ENNIS BRITTON CO, LPA	50660 OUTSTANDING		3,124.95
50110	191695 ACCOUNTS_PAYA 9/26/2024 BLE	FUTURE BUSINESS LEADERS OF	60003 OUTSTANDING		1,440.00
49778	191352 ACCOUNTS_PAYA 9/9/2024	ABS MONEY	60005 RECONCILED	9/30/2024	580.00

Reference Number Chee	k Number Type Date	Name	Vendor # Status	Reconcile Date Void Date	Amount
	BLE	SYSTEMS INC			
49763	191353 ACCOUNTS_PAYA   9/9/2024 BLE	FLINN SCIENTIFIC, INC.	60300 RECONCILED	9/30/2024	\$ 701.30
50062	191580 ACCOUNTS_PAYA  9/20/2024 BLE	FLINN SCIENTIFIC, INC.	60300 RECONCILED	9/30/2024	31.01
49780	191354 ACCOUNTS_PAYA  9/9/2024 BLE	FOUR SEASONS ENVIROMENTAL INC	60445 RECONCILED	9/30/2024	577.50
49918	191444 ACCOUNTS_PAYA  9/13/2024 BLE	ACCO BRANDS USA LLC	70079 RECONCILED	9/30/2024	164.00
50016	191581 ACCOUNTS_PAYA  9/20/2024 BLE	DAUBENMIRE PRINTING	70227 RECONCILED	9/30/2024	88.00
49870	191445 ACCOUNTS_PAYA  9/13/2024 BLE	GEYER INSTRUCTIONAL PRODUCTS	70240 RECONCILED	9/30/2024	609.50
49756	191355 ACCOUNTS_PAYA  9/9/2024 BLE	GORDON FOOD SERVICE	70449 RECONCILED	9/30/2024	11,659.61
49833	191446 ACCOUNTS_PAYA  9/13/2024 BLE	GORDON FOOD SERVICE	70449 RECONCILED	9/30/2024	49,930.11
49991	191582 ACCOUNTS_PAYA  9/20/2024 BLE	GORDON FOOD SERVICE	70449 RECONCILED	9/30/2024	14,328.21
50113	191696 ACCOUNTS_PAYA  9/26/2024 BLE	GORDON FOOD SERVICE	70449 OUTSTANDING		11,874.90
49949	191447 ACCOUNTS_PAYA 9/13/2024 BLE	GRALER; MARK	70530 RECONCILED	9/30/2024	10.73
49795	191356 ACCOUNTS_PAYA  9/9/2024 BLE	HAHN; RACHEL	80000 RECONCILED	9/30/2024	5.66
50181	191697 ACCOUNTS_PAYA  9/26/2024 BLE	HAL LEONARD CORPORATION	80055 OUTSTANDING		104.40
49860	191448 ACCOUNTS_PAYA   9/13/2024 BLE	HAMILTON COUNTY ESC	80138 RECONCILED	9/30/2024	780.00
50009	191583 ACCOUNTS_PAYA  9/20/2024 BLE	HAMILTON COUNTY ESC	80138 RECONCILED	9/30/2024	10,636.00
49996	191584 ACCOUNTS_PAYA  9/20/2024 BLE	HODGES; ROB	80800 OUTSTANDING		980.00
49801	191357 ACCOUNTS_PAYA  9/9/2024 BLE	HOBART SERVICE	80813 RECONCILED	9/30/2024	146.81
49761	191358 ACCOUNTS_PAYA  9/9/2024 BLE	HOME DEPOT CREDIT SERVICES	80907 RECONCILED	9/30/2024	16.14
49855	191449 ACCOUNTS_PAYA  9/13/2024 BLE	HOME DEPOT CREDIT SERVICES	80907 RECONCILED	9/30/2024	234.31
49988	191585 ACCOUNTS_PAYA  9/20/2024 BLE	HOME DEPOT CREDIT SERVICES	80907 OUTSTANDING		28.52
50101	191698 ACCOUNTS_PAYA  9/26/2024 BLE	HOME DEPOT CREDIT	80907 OUTSTANDING		1,033.20

Reference Number Ch	eck Number Type Date	Name	Vendor # Status	Reconcile Date Void Date	Amount
		SERVICES			
50047	191586 ACCOUNTS_PAYA  9/20/2024 BLE	CONTROLS CENTER INC	100290 OUTSTANDING		\$ 1,705.50
50056	191587 ACCOUNTS_PAYA 9/20/2024 BLE	KINGS LOCAL SCHOOL DISTRICT	110300 OUTSTANDING		90.00
49814	191359 ACCOUNTS_PAYA  9/9/2024 BLE	KIWANIS CLUB OF LEBANON	110370 OUTSTANDING		135.00
49933	191450 ACCOUNTS_PAYA 9/13/2024 BLE	KOCH SPORTING GOODS	110441 RECONCILED	9/30/2024	2,520.00
49781	191360 ACCOUNTS_PAYA 9/9/2024 BLE	KOCH REFRIGERATION CO.	110442 RECONCILED	9/30/2024	1,906.87
49893	191451 ACCOUNTS_PAYA 9/13/2024 BLE	KOCH REFRIGERATION CO.	110442 OUTSTANDING		1,456.61
50068	191588 ACCOUNTS_PAYA  9/20/2024 BLE	KOCH REFRIGERATION CO.	110442 RECONCILED	9/30/2024	2,086.19
49824	191361 ACCOUNTS_PAYA  9/9/2024 BLE	KROGER CO.	110545 RECONCILED	9/30/2024	103.43
49850	191452 ACCOUNTS_PAYA 9/13/2024 BLE	KROGER CO.	110545 RECONCILED	9/30/2024	590.35
50045	191589 ACCOUNTS_PAYA 9/20/2024 BLE	KROGER CO.	110545 RECONCILED	9/30/2024	120.50
50183	191699 ACCOUNTS_PAYA 9/26/2024 BLE	KROGER CO.	110545 OUTSTANDING		38.48
49917	191453 ACCOUNTS_PAYA  9/13/2024 BLE	KURTZ BROS. INC.	110570 RECONCILED	9/30/2024	606.99
50154	191700 ACCOUNTS_PAYA  9/26/2024 BLE	KURTZ BROS. INC.	110570 OUTSTANDING		546.79
49884	191454 ACCOUNTS_PAYA  9/13/2024 BLE	KOI AUTO PARTS	120430 OUTSTANDING		50.62
50039	191590 ACCOUNTS_PAYA 9/20/2024 BLE	KOI AUTO PARTS	120430 OUTSTANDING		452.99
50147	191701 ACCOUNTS_PAYA 9/26/2024 BLE	KOI AUTO PARTS	120430 OUTSTANDING		756.54
49993	191591 ACCOUNTS_PAYA 9/20/2024 BLE	LEBANON ELECTRIC SUPPLY INC.	120490 RECONCILED	9/30/2024	147.00
49886	191455 ACCOUNTS_PAYA  9/13/2024 BLE	LEBANON HIGH SCHOOL	120630 RECONCILED	9/30/2024	90.77
49852	191456 ACCOUNTS_PAYA 9/13/2024 BLE	LOWE'S	121095 RECONCILED	9/30/2024	1,380.82
49758	191362 ACCOUNTS_PAYA  9/9/2024 BLE	MFAC LLC	129900 RECONCILED	9/30/2024	1,760.00
49948	191457 ACCOUNTS_PAYA  9/13/2024 BLE	CONNER; LAURA	130074 OUTSTANDING		25.90

Reference Number Chee	ck Number Type Date	e Name	Vendor # Status	Reconcile Date Void Date	te Amount
50082	191592 ACCOUNTS_PAYA  9/20/2024 BLE	ALLIED SUPPLY COMPANY	130350 RECONCILED	9/30/2024	\$ 258.08
50107	191702 ACCOUNTS_PAYA 9/26/2024 BLE		130745 OUTSTANDING		16.51
49908	191458 ACCOUNTS_PAYA 9/13/2024 BLE		131130 RECONCILED	9/30/2024	100.00
49816	191363 ACCOUNTS_PAYA 9/9/2024 BLE	MINUTEMAN PRESS	131320 RECONCILED	9/30/2024	187.25
49880	191459 ACCOUNTS_PAYA   9/13/2024 BLE		131320 RECONCILED	9/30/2024	420.01
50112	191703 ACCOUNTS_PAYA  9/26/2024 BLE		131456 OUTSTANDING		178,930.32
49902	191460 ACCOUNTS_PAYA 9/13/2024 BLE		131480 RECONCILED	9/30/2024	642.85
50006	191593 ACCOUNTS_PAYA 9/20/2024 BLE		131480 RECONCILED	9/30/2024	7,964.22
49750	191364 ACCOUNTS_PAYA 9/9/2024 BLE	SCANTRON CORPORATION	140041 RECONCILED	9/30/2024	498.11
50072	191594 ACCOUNTS_PAYA 9/20/2024 BLE		140896 OUTSTANDING		365.00
50151	191704 ACCOUNTS_PAYA 9/26/2024 BLE	TREASURER STATE OF OHIO	150201 OUTSTANDING		346.25
50032	191595 ACCOUNTS_PAYA 9/20/2024 BLE		150355 OUTSTANDING		1,000.00
50086	191596 ACCOUNTS_PAYA 9/20/2024 BLE	PALMER; LORI	160043 OUTSTANDING		735.00
49972	191461 ACCOUNTS_PAYA 9/13/2024 BLE	MCGOWAN; MARY ELLEN	160268 RECONCILED	9/30/2024	16.57
49759	191365 ACCOUNTS_PAYA 9/9/2024 BLE	PHILLIPS SUPPLY CO.	160320 RECONCILED	9/30/2024	10,648.47
49844	191462 ACCOUNTS_PAYA 9/13/2024 BLE		160320 RECONCILED	9/30/2024	1,269.49
50030	191597 ACCOUNTS_PAYA 9/20/2024 BLE		160320 RECONCILED	9/30/2024	3,138.54
50160	191705 ACCOUNTS_PAYA 9/26/2024 BLE		160320 OUTSTANDING		18.91
49825	191366 ACCOUNTS_PAYA 9/9/2024 BLE	PLATTENBURG & ASSOCIATES INC.	160449 RECONCILED	9/30/2024	950.00
50144	191706 ACCOUNTS_PAYA 9/26/2024 BLE		160449 OUTSTANDING		2,900.00
49787	191367 ACCOUNTS_PAYA 9/9/2024 BLE	PRIEST; KATHLEEN	160659 RECONCILED	9/30/2024	47.84
50012	191598 ACCOUNTS_PAYA 9/20/2024 BLE		160763 OUTSTANDING		790.00
49897	191463 ACCOUNTS_PAYA 9/13/2024 BLE	KONE INC.	160960 RECONCILED	9/30/2024	1,582.77
49815	191368 ACCOUNTS_PAYA 9/9/2024	REALLY GOOD	180182 RECONCILED	9/30/2024	84.95

Reference Number Che	ck Number Type Date	Name	Vendor # Status	Reconcile Date Void Date	Amount
	BLE	STUFF, LLC			
49888	191464 ACCOUNTS_PAYA  9/13/2024 BLE	RIDDELL	180414 RECONCILED	9/30/2024	\$ 955.56
50074	191599 ACCOUNTS_PAYA  9/20/2024 BLE	RIDDELL	180414 OUTSTANDING		6,857.00
49999	191600 ACCOUNTS_PAYA  9/20/2024 BLE	ELEMENTS IV INTERIORS	190280 RECONCILED	9/30/2024	34,697.94
49836	191465 ACCOUNTS_PAYA  9/13/2024 BLE	SHAKER RUN GOLF CLUB	190700 RECONCILED	9/30/2024	1,529.00
49770	191369 ACCOUNTS_PAYA  9/9/2024 BLE	SILCO FIRE & SECURITY	191013 RECONCILED	9/30/2024	243.24
49767	191370 ACCOUNTS_PAYA  9/9/2024 BLE	STERLING PAPER COMPANY	191837 RECONCILED	9/30/2024	4,198.80
50117	191707 ACCOUNTS_PAYA 9/26/2024 BLE	STERLING PAPER COMPANY	191837 OUTSTANDING		482.08
49887	191466 ACCOUNTS_PAYA 9/13/2024 BLE	STIGLER SUPPLY CO.	191859 RECONCILED	9/30/2024	54.00
50167	191708 ACCOUNTS_PAYA 9/26/2024 BLE	STIGLER SUPPLY CO.	191859 OUTSTANDING		517.22
50083	191601 ACCOUNTS_PAYA 9/20/2024 BLE	TOWNE PEST CONTROL	200392 RECONCILED	9/30/2024	375.00
49747	191371 ACCOUNTS_PAYA 9/9/2024 BLE	TROPHY AWARDS	200559 RECONCILED	9/30/2024	42.79
50054	191602 ACCOUNTS_PAYA 9/20/2024 BLE	TROPHY AWARDS	200559 RECONCILED	9/30/2024	577.70
50081	191603 ACCOUNTS_PAYA 9/20/2024 BLE	VERNIER SOFTWARE	220129 RECONCILED	9/30/2024	64.26
50096	191709 ACCOUNTS_PAYA 9/26/2024 BLE	VERNIER SOFTWARE	220129 OUTSTANDING		169.65
49925	191467 ACCOUNTS_PAYA 9/13/2024 BLE	VERTICAL SYSTEMS ELEVATOR	220162 RECONCILED	9/30/2024	218.36
49779	191372 ACCOUNTS_PAYA  9/9/2024 BLE	CAPITAL ONE	220900 RECONCILED	9/30/2024	25.78
49866	191468 ACCOUNTS_PAYA 9/13/2024 BLE	CAPITAL ONE	220900 RECONCILED	9/30/2024	761.52
50001	191604 ACCOUNTS_PAYA 9/20/2024 BLE	CAPITAL ONE	220900 OUTSTANDING		725.98
50115	191710 ACCOUNTS_PAYA 9/26/2024 BLE	CAPITAL ONE	220900 OUTSTANDING		2,045.83
49757	191373 ACCOUNTS_PAYA 9/9/2024 BLE	WARREN COUNTY CAREER CENTER	230190 RECONCILED	9/30/2024	40.00
50106	191711 ACCOUNTS_PAYA  9/26/2024 BLE	WARREN COUNTY	230194 OUTSTANDING		385.00
49752	191374 ACCOUNTS_PAYA 9/9/2024 BLE	WARREN COUNTY ESC	230196 RECONCILED	9/30/2024	8,375.42

<b>Reference Number</b>	Check Number Type	Date	Name	Vendor # Status	Reconcile Date Void Date	Amount
49973	191469 ACCOUNTS_PAYA BLE	9/13/2024	WARREN COUNTY ESC	230196 RECONCILED	9/30/2024	\$ 600.00
50022	191605 ACCOUNTS_PAYA BLE	9/20/2024	WARREN COUNTY ESC	230196 RECONCILED	9/30/2024	8,375.42
50180	191712 ACCOUNTS_PAYA	9/26/2024	WARREN	230196 RECONCILED	9/30/2024	1,585.00
50071	BLE 191606 ACCOUNTS_PAYA	9/20/2024	COUNTY ESC WEST MUSIC	230420 RECONCILED	9/30/2024	2,219.95
50105	BLE 191713 ACCOUNTS_PAYA	9/26/2024	COMPANY WILLIAM H.	230592 OUTSTANDING		1,007.30
50131	BLE 191714 ACCOUNTS_PAYA BLE	9/26/2024	SADLIER INC. WARREN COUNTY WATER AND SEWER	230597 OUTSTANDING		1,070.82
50166	191715 ACCOUNTS_PAYA BLE	9/26/2024	TREASURER OF STATE	520037 OUTSTANDING		41.00
50024	191607 ACCOUNTS_PAYA BLE	9/20/2024	WILSON; BRYAN P	560285 RECONCILED	9/30/2024	40.00
50037	191608 ACCOUNTS_PAYA BLE	9/20/2024	WILSON; ROBERT	560286 OUTSTANDING		40.00
49810	191375 ACCOUNTS_PAYA BLE	9/9/2024	BUSKIRK; ROBYN	610032 RECONCILED	9/30/2024	58.27
49818	191376 ACCOUNTS_PAYA BLE	9/9/2024	TURPIN; LIBBY	611221 RECONCILED	9/30/2024	559.72
50019	BLE 191609 ACCOUNTS_PAYA BLE	9/20/2024	SPENCE: ANNA	676001 OUTSTANDING		44.63
50231	191826 ACCOUNTS_PAYA	9/30/2024	MARATOS LEBANON CITY	800560 OUTSTANDING		100.00
50229	BLE 0 ACCOUNTS_PAYA BLE	9/30/2024	SCHOOLS LEBANON CITY SCHOOLS	800740 VOID	9/30/2024	1,147.82
50222	191818 ACCOUNTS_PAYA BLE	9/30/2024	OHIO TESOL	801797 OUTSTANDING		1,485.00
49956	191470 ACCOUNTS_PAYA	9/13/2024	CALVERT; HEIDI	801868 RECONCILED	9/30/2024	10.68
49782	BLE 191377 ACCOUNTS_PAYA BLE	9/9/2024	HENRY SCHEIN	801880 RECONCILED	9/30/2024	11.25
49790	BLE 191378 ACCOUNTS_PAYA	9/9/2024	INC. NCS PEARSON	801930 RECONCILED	9/30/2024	3,387.65
49875	BLE 191471 ACCOUNTS_PAYA	9/13/2024	INC. NCS PEARSON	801930 RECONCILED	9/30/2024	150.00
49909	BLE 191472 ACCOUNTS_PAYA	9/13/2024	INC. PRO-ED INC.	801957 RECONCILED	9/30/2024	360.80
49856	BLE 191473 ACCOUNTS_PAYA	9/13/2024	PESI INC.	801960 RECONCILED	9/30/2024	199.99
49916	BLE 191474 ACCOUNTS_PAYA	9/13/2024	HF GROUP; LLC	802001 OUTSTANDING		27.50
49984	BLE 191610 REFUND	9/19/2024	LHS AFTER-PROM	802013 OUTSTANDING		165.00
50127	191716 ACCOUNTS_PAYA	9/26/2024	COMMITTEE J.W. PEPPER &	802092 OUTSTANDING		147.64

Reference Number Ch	neck Number Type Date	Name	Vendor # Status	Reconcile Date Void Date	Amount
	BLE	SON INC.			
49912	191475 ACCOUNTS_PAYA 9/13/2024 BLE	OHSAA	802132 OUTSTANDING		\$ 50.00
49766	191379 ACCOUNTS_PAYA  9/9/2024 BLE	B&H PHOTO- VIDEO	802150 RECONCILED	9/30/2024	1,347.60
49753	191380 ACCOUNTS_PAYA 9/9/2024 BLE	ENABLING DEVICES	802151 RECONCILED	9/30/2024	727.55
50130	191717 ACCOUNTS_PAYA 9/26/2024 BLE	N2Y LLC	802186 OUTSTANDING		18,024.58
49940	191476 ACCOUNTS_PAYA 9/13/2024 BLE	SCHNEIDER ELECTRIC	802356 RECONCILED	9/30/2024	50,000.00
50029	191611 ACCOUNTS_PAYA 9/20/2024 BLE	SCHNEIDER ELECTRIC	802356 RECONCILED	9/30/2024	4,013.00
49784	191381 ACCOUNTS_PAYA 9/9/2024 BLE	Ace Hardware W.C.	802545 OUTSTANDING		64.94
50031	191612 ACCOUNTS_PAYA 9/20/2024 BLE	SEAN WILSON	802566 OUTSTANDING		40.00
49955	191477 ACCOUNTS_PAYA 9/13/2024 BLE	FRANZ; CLIFTON	802828 OUTSTANDING		27.44
50190	191718 ACCOUNTS_PAYA 9/26/2024 BLE	BRUNK; ALEX	802936 OUTSTANDING		121.29
50046	191613 ACCOUNTS_PAYA 9/20/2024 BLE	SCHNEIDER; JUSTIN	802944 RECONCILED	9/30/2024	545.00
50036	191614 ACCOUNTS_PAYA 9/20/2024 BLE	FAUL, MARY	802992 OUTSTANDING		308.00
49971	191478 ACCOUNTS_PAYA 9/13/2024 BLE	WHITSEL, KARRIE	803072 RECONCILED	9/30/2024	32.76
49900	191479 ACCOUNTS_PAYA 9/13/2024 BLE	JC ENGRAVERS	803346 RECONCILED	9/30/2024	568.00
49975	191480 ACCOUNTS_PAYA 9/13/2024 BLE	MARQUISS, NIKKI	803377 RECONCILED	9/30/2024	37.84
50020	191615 ACCOUNTS_PAYA 9/20/2024 BLE	WPS	803528 OUTSTANDING		358.60
49873	191481 ACCOUNTS_PAYA 9/13/2024 BLE	KLOSTERMAN BAKING COMPANY	803558 RECONCILED	9/30/2024	1,627.70
50011	191616 ACCOUNTS_PAYA 9/20/2024 BLE	KLOSTERMAN BAKING COMPANY	803558 RECONCILED	9/30/2024	789.78
50129	191719 ACCOUNTS_PAYA 9/26/2024 BLE	KLOSTERMAN BAKING COMPANY	803558 OUTSTANDING		809.16
49811	191382 ACCOUNTS_PAYA  9/9/2024 BLE	TARR, LAUREN	803572 RECONCILED	9/30/2024	66.61
50044	191617 ACCOUNTS_PAYA 9/20/2024 BLE	TARR, LAUREN	803572 RECONCILED	9/30/2024	1,006.79
49944	191482 ACCOUNTS_PAYA 9/13/2024 BLE	JS LANGUAGES LLC	803721 OUTSTANDING		5,790.04

<b>Reference Number</b>	Check Number Type	Date	Name	Vendor # Status	Reconcile Date Void Date	Amount
49846	191483 ACCOUNTS_PAYA BLE	9/13/2024	W.R. HACKETT, INC.	804035 RECONCILED	9/30/2024	\$ 5,997.00
50005	191618 ACCOUNTS_PAYA BLE	9/20/2024	W.R. HACKETT, INC.	804035 RECONCILED	9/30/2024	975.80
50142	191720 ACCOUNTS_PAYA BLE	9/26/2024	W.R. HACKETT, INC.	804035 OUTSTANDING		1,545.55
50171	191721 ACCOUNTS_PAYA BLE	9/26/2024	AIRGAS USA LLC	804036 OUTSTANDING		279.17
50199	191788 ACCOUNTS_PAYA BLE	9/26/2024	DAYTON HISTORY AT	804082 OUTSTANDING		510.00
50200	191787 ACCOUNTS_PAYA BLE	9/26/2024	DAYTON HISTORY AT	804082 OUTSTANDING		515.00
50201	191785 ACCOUNTS_PAYA BLE	9/26/2024	DAYTON HISTORY AT	804082 OUTSTANDING		530.00
50202	191786 ACCOUNTS_PAYA BLE	9/26/2024	DAYTON HISTORY AT	804082 OUTSTANDING		530.00
49794	191383 ACCOUNTS_PAYA BLE	9/9/2024	STAPLES BUSINESS ADVANTAGE	804156 RECONCILED	9/30/2024	229.44
49937	191484 ACCOUNTS_PAYA BLE	9/13/2024	EMILY BARNHIZER	804181 OUTSTANDING		90.73
50048	191619 ACCOUNTS_PAYA BLE	9/20/2024	SAFETY-KLEEN SYSTEMS INC.	804198 OUTSTANDING		398.71
50159	191722 ACCOUNTS_PAYA BLE	9/26/2024	AWARDS OF EXCELLENCE	804212 OUTSTANDING		344.00
50066	191620 ACCOUNTS_PAYA BLE	9/20/2024	SHUMAKER, KELLI	804223 OUTSTANDING		735.00
49817	191384 ACCOUNTS_PAYA BLE	9/9/2024	LIBRARY WORLD, INC.	804233 OUTSTANDING		495.00
50158	191723 ACCOUNTS_PAYA BLE	9/26/2024	IBS OF OHIO RIVER VALLEY	804243 OUTSTANDING		146.95
49809	191385 ACCOUNTS_PAYA BLE	9/9/2024	GRAINGER	804685 RECONCILED	9/30/2024	891.88
49945	191485 ACCOUNTS_PAYA BLE	9/13/2024	GRAINGER	804685 RECONCILED	9/30/2024	304.98
50027	191621 ACCOUNTS_PAYA BLE	9/20/2024	GRAINGER	804685 RECONCILED	9/30/2024	12.42
50111	191724 ACCOUNTS_PAYA BLE	9/26/2024	GRAINGER	804685 OUTSTANDING		816.04
50116	191725 ACCOUNTS_PAYA BLE	9/26/2024	CORNELL STUDIO SUPPLY	804844 OUTSTANDING		1,005.00
49905	191486 ACCOUNTS_PAYA BLE	9/13/2024	RUMPKE OF OHIO INC.	804873 RECONCILED	9/30/2024	105.00
50013	191622 ACCOUNTS_PAYA BLE	9/20/2024	CRAWFORD; TONI	804878 OUTSTANDING		205.00
49863	191487 ACCOUNTS_PAYA BLE	9/13/2024	HERSHEY CREAMERY COMPANY	804945 RECONCILED	9/30/2024	901.68

<b>Reference Number</b>	Check Number Type	Date Name	Vendor # Status	Reconcile Date Void Date Amount
49990	191623 ACCOUNTS_PAYA  9/2 BLE	20/2024 HERSHEY CREAMERY COMPANY	804945 OUTSTANDING	\$ 636.24
50128	191726 ACCOUNTS_PAYA  9/2 BLE	26/2024 HERSHEY CREAMERY COMPANY	804945 OUTSTANDING	258.84
49952	191488 ACCOUNTS_PAYA  9/1 BLE	.3/2024 ROTELLO; ALISHA	804961 OUTSTANDING	7.00
49791	191386 ACCOUNTS_PAYA  9/9 BLE		805272 RECONCILED	9/30/2024 1,263.56
50155	191727 ACCOUNTS_PAYA 9/2 BLE		805272 OUTSTANDING	629.78
49890	191489 ACCOUNTS_PAYA  9/1 BLE			16,265.00
50161	191728 ACCOUNTS_PAYA  9/2 BLE		T 805367 OUTSTANDING	17,110.00
50228	191819 ACCOUNTS_PAYA  9/3 BLE		805391 OUTSTANDING	800.25
50079	191624 ACCOUNTS_PAYA  9/2 BLE		805427 OUTSTANDING	25,788.60
49879	191490 ACCOUNTS_PAYA  9/1 BLE		805452 OUTSTANDING	148.17
50184	191729 ACCOUNTS_PAYA  9/2 BLE	BALLOON WOR	KS 805458 OUTSTANDING	3,012.00
50121	191730 ACCOUNTS_PAYA  9/2 BLE	26/2024 TEWART, KIMBERLY	805513 OUTSTANDING	178.88
50089	191625 ACCOUNTS_PAYA  9/2 BLE		805566 OUTSTANDING	25,875.00
49769	191387 ACCOUNTS_PAYA  9/9 BLE	V2024 KONA ICE	805568 RECONCILED	9/30/2024 517.50
49755	191388 ACCOUNTS_PAYA  9/9 BLE	0/2024 DIESEL INJECTION SERVICE CO.	805582 RECONCILED	9/30/2024 3,295.56
50186	191731 ACCOUNTS_PAYA  9/2 BLE		805582 OUTSTANDING	3,295.56
49793	191389 ACCOUNTS_PAYA  9/9 BLE		805593 RECONCILED	9/30/2024 283.60
49931	191491 ACCOUNTS_PAYA 9/1 BLE	3/2024 BAND SHOPPE	805593 RECONCILED	9/30/2024 1,707.45
50156	191732 ACCOUNTS_PAYA  9/2 BLE	BAND SHOPPE	805593 OUTSTANDING	717.35
50195		26/2024 SCOTT SUTHERLAND	805643 OUTSTANDING	42.60
49885	191492 ACCOUNTS_PAYA  9/1 BLE		805667 RECONCILED CE	9/30/2024 649.91

Reference Number Ch	neck Number Type Date	Name	Vendor # Status	Reconcile Date Void Date	Amount
		INC			
50023	191626 ACCOUNTS_PAYA  9/20/2024 BLE	INTERSTATE BILLING SERVICE INC	805667 RECONCILED	9/30/2024	\$ 776.32
50157	191734 ACCOUNTS_PAYA  9/26/2024 BLE	INTERSTATE BILLING SERVICE INC	805667 OUTSTANDING		118.83
49774	191390 ACCOUNTS_PAYA  9/9/2024 BLE	VISTA HIGHER LEARNING	805845 RECONCILED	9/30/2024	4,958.97
49841	191493 ACCOUNTS_PAYA  9/13/2024 BLE	VISTA HIGHER LEARNING	805845 RECONCILED	9/30/2024	11,134.25
49881	191494 ACCOUNTS_PAYA  9/13/2024 BLE	K.E. ROSE COMPANY	805944 RECONCILED	9/30/2024	2,650.00
49919	191495 ACCOUNTS_PAYA  9/13/2024 BLE	BIERKAN; MARGARET	805945 RECONCILED	9/30/2024	450.00
50075	191627 ACCOUNTS_PAYA  9/20/2024 BLE	Williams, Emily	806069 VOID	10/9/2024	18.94
49883	191496 ACCOUNTS_PAYA  9/13/2024 BLE	NORTHWEST LANES	806137 OUTSTANDING		540.00
49788	191391 ACCOUNTS_PAYA  9/9/2024 BLE	CHARD SNYDER & ASSOCIATES	806236 RECONCILED	9/30/2024	1,113.00
49754	191392 ACCOUNTS_PAYA  9/9/2024 BLE	MCGRAW-HILL SCHOOL EDUCATION	806332 RECONCILED	9/30/2024	59.63
49921	191497 ACCOUNTS_PAYA  9/13/2024 BLE	VERIZON WIRELESS	806436 RECONCILED	9/30/2024	1,226.07
49960	191498 ACCOUNTS_PAYA  9/13/2024 BLE	NYE; TARA	806488 RECONCILED	9/30/2024	81.63
49953	191499 ACCOUNTS_PAYA  9/13/2024 BLE	FRANK; ANNA	806490 RECONCILED	9/30/2024	32.18
50042	191628 ACCOUNTS_PAYA  9/20/2024 BLE	CUSTOM INK	806500 RECONCILED	9/30/2024	2,111.10
49957	191500 ACCOUNTS_PAYA  9/13/2024 BLE	HODGES; KRISTEN	806523 RECONCILED	9/30/2024	36.44
49896	191501 ACCOUNTS_PAYA  9/13/2024 BLE	ENSMAN; JENNIFER	806717 RECONCILED	9/30/2024	42.84
49982	191629 REFUND 9/19/2024	HILEN, JAMIE	806814 OUTSTANDING		111.95
50097	191735 ACCOUNTS_PAYA  9/26/2024 BLE	MIL-BAR PLASTICS INC.	806826 OUTSTANDING		915.57
49889	191503 ACCOUNTS_PAYA   9/13/2024 BLE	GIBSON; CHERIE	806928 RECONCILED	9/30/2024	230.00
49954	191502 ACCOUNTS_PAYA  9/13/2024 BLE	GIBSON; CHERIE	806928 RECONCILED	9/30/2024	83.86
49963	191504 ACCOUNTS_PAYA 9/13/2024 BLE	WOOD, CASEY	806931 RECONCILED	9/30/2024	14.88
49994	191630 ACCOUNTS_PAYA 9/20/2024 BLE	COLLINS, THOMAS (TJ)	806959 OUTSTANDING		825.00

<b>Reference Number</b>	Check Number Type Dat	e Name	Vendor # Status	Reconcile Date Void Date	e Amount
50026	191631 ACCOUNTS_PAYA  9/20/202 BLE	4 FIRST ADVANTAGE TAX	807093 RECONCILED	9/30/2024	\$ 240.00
50058	191632 ACCOUNTS_PAYA 9/20/202 BLE		807099 RECONCILED	9/30/2024	1,000.00
50015	191633 ACCOUNTS_PAYA 9/20/202 BLE	4 GREENEVIEW ATHLETIC DEPARTMENT	807103 RECONCILED	9/30/2024	200.00
49772	191393 ACCOUNTS_PAYA  9/9/2024 BLE	HTG	807157 RECONCILED	9/30/2024	710.88
49872	191505 ACCOUNTS_PAYA 9/13/202 BLE	4 HTG	807157 RECONCILED	9/30/2024	1,620.00
49861	191506 ACCOUNTS_PAYA 9/13/202 BLE	4 PRC TECHNOLOGY GROUP LLC	807187 RECONCILED	9/30/2024	17,000.00
50118	191736 ACCOUNTS_PAYA  9/26/202 BLE		807187 OUTSTANDING		6,954.80
49951	191507 ACCOUNTS_PAYA  9/13/202 BLE		807279 RECONCILED	9/30/2024	33.77
50136	191737 ACCOUNTS_PAYA 9/26/202 BLE	4 SILCOX; DAVE	807279 OUTSTANDING		250.85
50103	191738 ACCOUNTS_PAYA 9/26/202 BLE	4 BOSDELL: EMILY	807346 OUTSTANDING		37.69
49765	191394 ACCOUNTS_PAYA 9/9/2024 BLE	WOMACK, CARISSA	807394 RECONCILED	9/30/2024	7.84
49962	191508 ACCOUNTS_PAYA 9/13/202 BLE		807427 RECONCILED	9/30/2024	19.84
49837	191509 ACCOUNTS_PAYA 9/13/202 BLE	4 HAUER MUSIC	807434 RECONCILED	9/30/2024	267.95
49903	191510 ACCOUNTS_PAYA 9/13/202 BLE	4 POWER SCHOOL GROUP, LLC	807445 RECONCILED	9/30/2024	9,012.80
49961	191511 ACCOUNTS_PAYA  9/13/202 BLE		807451 RECONCILED	9/30/2024	47.19
50035	191634 ACCOUNTS_PAYA 9/20/202 BLE	4 STILLWELL & CO.	807456 RECONCILED	9/30/2024	2,000.00
50145	191739 ACCOUNTS_PAYA 9/26/202 BLE	4 GRIFFIN SPORTS EQUIPMENT, LLC	807459 OUTSTANDING		2,390.00
49858	191512 ACCOUNTS_PAYA 9/13/202 BLE		807460 RECONCILED	9/30/2024	1,100.00
49987	191635 ACCOUNTS_PAYA 9/20/202 BLE	4 SCREENCASTIFY	807460 OUTSTANDING		11,000.00
50132	191740 ACCOUNTS_PAYA 9/26/202 BLE	4 ROSS, KENNETH	807476 OUTSTANDING		46.25
49751	191395 ACCOUNTS_PAYA 9/9/2024 BLE	SUNRISE COOPERATIVE INC.	807482 RECONCILED	9/30/2024	905.55
49862	191513 ACCOUNTS_PAYA  9/13/202 BLE		807482 RECONCILED	9/30/2024	617.55

Reference Number C	heck Number Type Date	Name	Vendor # Status	Reconcile Date Void Date	Amount
		INC.			
49989	191636 ACCOUNTS_PAYA 9/20/2024 BLE	SUNRISE COOPERATIVE INC.	807482 RECONCILED	9/30/2024	\$ 1,100.46
50143	191741 ACCOUNTS_PAYA  9/26/2024 BLE		807482 OUTSTANDING		175.31
50061	191637 ACCOUNTS_PAYA  9/20/2024 BLE		807511 RECONCILED	9/30/2024	211.59
50188	191742 ACCOUNTS_PAYA 9/26/2024 BLE	BRENNAN, CHRIS	807511 OUTSTANDING		37.96
50059	191638 ACCOUNTS_PAYA 9/20/2024 BLE	MIAMI COUNTY ESC	807526 OUTSTANDING		100.00
50187	191743 ACCOUNTS_PAYA 9/26/2024 BLE		807559 OUTSTANDING		3,775.75
49798	191396 ACCOUNTS_PAYA 9/9/2024 BLE	BEST DRIVE LLC	807700 RECONCILED	9/30/2024	1,863.00
50085	191639 ACCOUNTS_PAYA 9/20/2024 BLE	BEST DRIVE LLC	807700 RECONCILED	9/30/2024	481.00
50163	191744 ACCOUNTS_PAYA 9/26/2024 BLE	BEST DRIVE LLC	807700 OUTSTANDING		1,771.00
49840	191514 ACCOUNTS_PAYA 9/13/2024 BLE	LOYOLA PRESS	807710 RECONCILED	9/30/2024	186.30
49822	191397 ACCOUNTS_PAYA 9/9/2024 BLE	BRAKE; JACLYN	807768 OUTSTANDING		54.45
50120	191745 ACCOUNTS_PAYA 9/26/2024 BLE	BRAKE; JACLYN	807768 OUTSTANDING		21.30
50108	191746 ACCOUNTS_PAYA 9/26/2024 BLE	COUSINS CONCERT ATTIRE	807838 OUTSTANDING		161.00
49760	191398 ACCOUNTS_PAYA 9/9/2024 BLE	ROBERTSON, LORI	807882 OUTSTANDING		216.76
49968	191515 ACCOUNTS_PAYA 9/13/2024 BLE		807882 OUTSTANDING		42.10
50008	191640 ACCOUNTS_PAYA 9/20/2024 BLE		807922 RECONCILED	9/30/2024	1,524.88
49804	191399 ACCOUNTS_PAYA 9/9/2024 BLE	TK ELEVATOR	807974 RECONCILED	9/30/2024	2,939.59
49929	191516 ACCOUNTS_PAYA 9/13/2024 BLE	HAPPY NUMBERS INC.	808004 OUTSTANDING		145.00
50064	191641 ACCOUNTS_PAYA 9/20/2024 BLE		808015 OUTSTANDING		350.00
49950	191517 ACCOUNTS_PAYA 9/13/2024 BLE	FLINT; AMY	808116 RECONCILED	9/30/2024	7.91
50122	191747 ACCOUNTS_PAYA 9/26/2024 BLE	CUMMINS INC.	808169 OUTSTANDING		1,043.66
50010	191642 ACCOUNTS_PAYA 9/20/2024 BLE	KOENIG EQUIPMENT	808194 RECONCILED	9/30/2024	353.42

Reference Number Ch	eck Number Type	Date Name	Vendor # Status	Reconcile Date Void Date	Amount
50178	191748 ACCOUNTS_PAYA 9/26 BLE	/2024 KOENIG EQUIPMENT	808194 OUTSTANDING		\$ 59.04
49808	191400 ACCOUNTS_PAYA 9/9/2 BLE		808222 RECONCILED	9/30/2024	274.12
49932	191518 ACCOUNTS_PAYA 9/13 BLE	/2024 OHIO CAT	808222 RECONCILED	9/30/2024	87.63
50133	191749 ACCOUNTS_PAYA 9/26 BLE	/2024 OHIO CAT	808222 OUTSTANDING		430.48
49882	191519 ACCOUNTS_PAYA 9/13 BLE	/2024 BUCKEYE TIMING LLC	808238 RECONCILED	9/30/2024	3,462.00
50038	191643 ACCOUNTS_PAYA 9/20 BLE		808314 OUTSTANDING		260.00
49796	191401 ACCOUNTS_PAYA  9/9/2 BLE		808405 RECONCILED	9/30/2024	995.00
49871	191520 ACCOUNTS_PAYA  9/13 BLE	/2024 DEBRA-KUEMPEL	808405 RECONCILED	9/30/2024	21,064.00
49910	191521 ACCOUNTS_PAYA 9/13 BLE	/2024 POELKING LANE SOUTH INC	808477 RECONCILED	9/30/2024	230.00
49842	191522 ACCOUNTS_PAYA 9/13 BLE		808479 RECONCILED	9/30/2024	540.00
49899	191523 ACCOUNTS_PAYA  9/13 BLE		808482 RECONCILED	9/30/2024	497.00
50014	191644 ACCOUNTS_PAYA  9/20 BLE	/2024 O'REILLY AUTO PARTS	808521 OUTSTANDING		84.94
49915	191524 ACCOUNTS_PAYA 9/13 BLE		808620 RECONCILED	9/30/2024	1,782.75
50169	191750 ACCOUNTS_PAYA 9/26 BLE		808620 OUTSTANDING		2,220.00
49803	191402 ACCOUNTS_PAYA 9/9/2 BLE		808635 RECONCILED	9/30/2024	1,363.50
49868	191525 ACCOUNTS_PAYA  9/13 BLE		808635 RECONCILED	9/30/2024	213.00
50052	191645 ACCOUNTS_PAYA  9/20 BLE		808635 RECONCILED	9/30/2024	3,533.50
49749	191403 ACCOUNTS_PAYA  9/9/2 BLE		808695 RECONCILED	9/30/2024	11,111.28
49835	191526 ACCOUNTS_PAYA  9/13 BLE		808695 RECONCILED	9/30/2024	10,113.96
49985	191646 ACCOUNTS_PAYA 9/20 BLE		808695 OUTSTANDING		8,448.34

<b>Reference Number</b>	Check Number Type Date	Name	Vendor # Status	Reconcile Date	Void Date Amount
50100	191751 ACCOUNTS_PAYA 9/26/2024 BLE	AMAZON CAPITAL SERVICES	808695 OUTSTANDING		\$ 3,769.81
50203	191789 ACCOUNTS_PAYA  9/26/2024 BLE	AMAZON CAPITAL SERVICES	808695 OUTSTANDING		25.00
49853	191527 ACCOUNTS_PAYA 9/13/2024 BLE	SOUTHERN OHIO PIZZA INC	808724 RECONCILED	9/30/2024	2,790.00
50084	191647 ACCOUNTS_PAYA 9/20/2024 BLE	SOUTHERN OHIO PIZZA INC	808724 OUTSTANDING		1,224.00
50098	191752 ACCOUNTS_PAYA 9/26/2024 BLE	SOUTHERN OHIO PIZZA INC	808724 OUTSTANDING		2,110.45
49935	191528 ACCOUNTS_PAYA 9/13/2024 BLE	CINCINNATI CENTER FOR AUTISM	808734 RECONCILED	9/30/2024	17,772.72
50135	191753 ACCOUNTS_PAYA  9/26/2024 BLE	SOUTHWEST OHIO COUNCIL	808737 RECONCILED	9/30/2024	1,773.85
50007	191648 ACCOUNTS_PAYA 9/20/2024 BLE	RIVERSIDE INSIGHTS	808815 RECONCILED	9/30/2024	431.24
49869	191529 ACCOUNTS_PAYA 9/13/2024 BLE	QBS LLC	808908 RECONCILED	9/30/2024	18.00
49964	191530 ACCOUNTS_PAYA 9/13/2024 BLE	Buchert; Jamie	808958 RECONCILED	9/30/2024	16.37
49895	191531 ACCOUNTS_PAYA 9/13/2024 BLE	REITER DAIRY	809091 RECONCILED	9/30/2024	3,863.04
49966	191532 ACCOUNTS_PAYA 9/13/2024 BLE	KEITH PANTLING	809109 RECONCILED	9/30/2024	183.18
50077	191649 ACCOUNTS_PAYA 9/20/2024 BLE	COLLINS; LINDSAY	809110 OUTSTANDING		825.00
50146	191754 ACCOUNTS_PAYA 9/26/2024 BLE	CORBITT GRAPHICS LLC	809124 OUTSTANDING		1,972.00
50176	191755 ACCOUNTS_PAYA 9/26/2024 BLE	LOCK SPECIALTY	809182 OUTSTANDING		2,912.00
49877	191533 ACCOUNTS_PAYA 9/13/2024 BLE	DARIUS DETHERAGE	809189 RECONCILED	9/30/2024	240.00
49834	191534 ACCOUNTS_PAYA 9/13/2024 BLE	AFFORDABLE LANGUAGE SERVICES	809194 RECONCILED	9/30/2024	46.75
49748	191404 ACCOUNTS_PAYA 9/9/2024 BLE	APG OFFICE FURNISHINGS INC.	809219 VOID	9/	9/2024 457.78
49831	191427 ACCOUNTS_PAYA 9/9/2024 BLE	APG OFFICE FURNISHINGS INC.	809219 RECONCILED	9/30/2024	457.78
50140	191756 ACCOUNTS_PAYA 9/26/2024 BLE	APG OFFICE FURNISHINGS INC.	809219 OUTSTANDING		9,744.34
50164	191757 ACCOUNTS_PAYA 9/26/2024	OVERDRIVE INC.	809241 OUTSTANDING		500.11

Reference Number Che	ck Number Type Date	Name	Vendor # Status	Reconcile Date Void Date	Amount
	BLE				
50090	191650 ACCOUNTS_PAYA 9/20/2024 BLE	SPEAR IT SHOP LLC	809244 RECONCILED	9/30/2024	\$ 900.00
50182	191758 ACCOUNTS_PAYA  9/26/2024 BLE	SPEAR IT SHOP LLC	809244 OUTSTANDING		1,150.00
50125	191759 ACCOUNTS_PAYA 9/26/2024 BLE		809406 OUTSTANDING		980.00
49797	191405 ACCOUNTS_PAYA 9/9/2024 BLE	SCHOOL SPECIALTY LLC	809420 RECONCILED	9/30/2024	1,629.26
49939	191535 ACCOUNTS_PAYA 9/13/2024 BLE		809420 RECONCILED	9/30/2024	563.75
50099	191760 ACCOUNTS_PAYA 9/26/2024 BLE		809420 OUTSTANDING		5,556.91
49813	191406 ACCOUNTS_PAYA 9/9/2024 BLE	ALCOR SUPPLY COMPANY	809425 RECONCILED	9/30/2024	739.65
49874	191536 ACCOUNTS_PAYA 9/13/2024 BLE		809425 RECONCILED	9/30/2024	3,535.20
50033	191651 ACCOUNTS_PAYA 9/20/2024 BLE		809425 RECONCILED	9/30/2024	2,465.85
50126	191761 ACCOUNTS_PAYA 9/26/2024 BLE		809425 OUTSTANDING		902.75
49859	191537 ACCOUNTS_PAYA 9/13/2024 BLE		809440 RECONCILED	9/30/2024	3,870.00
50065	191652 ACCOUNTS_PAYA 9/20/2024 BLE		809440 RECONCILED	9/30/2024	2,309.50
50080	191653 ACCOUNTS_PAYA 9/20/2024 BLE		809452 RECONCILED	9/30/2024	1,000.00
50173	191762 ACCOUNTS_PAYA 9/26/2024 BLE	AVID SIGNS PLUS LLC.	809483 OUTSTANDING		2,530.00
50025	191654 ACCOUNTS_PAYA 9/20/2024 BLE		809517 OUTSTANDING		48.00
49995	191655 ACCOUNTS_PAYA 9/20/2024 BLE	STOTTS; BRITTANY	809542 RECONCILED	9/30/2024	200.00
50149	191763 ACCOUNTS_PAYA 9/26/2024 BLE		809582 OUTSTANDING		4,404.74
49823	191407 ACCOUNTS_PAYA 9/9/2024 BLE	FINDLAY CITY SCHOOLS	809589 OUTSTANDING		500.00
50138	191764 ACCOUNTS_PAYA 9/26/2024 BLE		809598 OUTSTANDING		302.50
49992	191656 ACCOUNTS_PAYA 9/20/2024 BLE		809599 OUTSTANDING		1,000.00
50109	191765 ACCOUNTS_PAYA 9/26/2024 BLE		809631 OUTSTANDING		3,794.00
49773	191408 ACCOUNTS_PAYA 9/9/2024 BLE	WILSON LANGUAGE TRAINING	809633 RECONCILED	9/30/2024	38.00

Reference Number Che	ck Number Type Date	Name	Vendor # Status	Reconcile Date Void Date	Amount
49946	191538 ACCOUNTS_PAYA  9/13/2024 BLE	VARSITY SPIRIT	809661 RECONCILED	9/30/2024	\$ 114.00
49799	191409 ACCOUNTS_PAYA 9/9/2024 BLE	WORLD FUEL SERVICES INC.	809664 RECONCILED	9/30/2024	22,440.61
49851	191539 ACCOUNTS_PAYA  9/13/2024 BLE	WORLD FUEL SERVICES INC.	809664 RECONCILED	9/30/2024	21,832.29
50114	191766 ACCOUNTS_PAYA 9/26/2024 BLE	PEPPLE & WAGGONER LTD.	809665 OUTSTANDING		50.00
49768	191410 ACCOUNTS_PAYA 9/9/2024 BLE	FOLLETT CONTENT SOLUTIONS	809666 RECONCILED	9/30/2024	13,573.28
50018	191657 ACCOUNTS_PAYA  9/20/2024 BLE	FOLLETT CONTENT SOLUTIONS	809666 RECONCILED	9/30/2024	54.07
49826	191411 ACCOUNTS_PAYA 9/9/2024 BLE	HADDIX; GINGER	809701 OUTSTANDING		9.00
49828	191413 ACCOUNTS_PAYA 9/9/2024 BLE	PRODIGY BUILDING SOLUTIONS LLC	809773 RECONCILED	9/30/2024	209,724.60
49829	191412 ACCOUNTS_PAYA 9/9/2024 BLE	PRODIGY BUILDING SOLUTIONS LLC	809773 OUTSTANDING		100,000.00
49830	191414 ACCOUNTS_PAYA  9/9/2024 BLE	PRODIGY BUILDING SOLUTIONS LLC	809773 RECONCILED	9/30/2024	41,525.00
49936	191540 ACCOUNTS_PAYA  9/13/2024 BLE	PRODIGY BUILDING SOLUTIONS LLC	809773 RECONCILED	9/30/2024	435,132.75
50070	191658 ACCOUNTS_PAYA  9/20/2024 BLE	CINCINNATI OCCUPATIONAL THERAPY INSTITUTE	809884 RECONCILED	9/30/2024	255.00
49776	191415 ACCOUNTS_PAYA  9/9/2024 BLE	ROBERT REYNOLDS	809929 RECONCILED	9/30/2024	101.38
49907	191541 ACCOUNTS_PAYA 9/13/2024 BLE	THE CHILDREN'S HOME OF CINCINNATI OHIO	809940 RECONCILED	9/30/2024	6,489.00
50028	191659 ACCOUNTS_PAYA 9/20/2024 BLE	WORLD RISK MANAGEMENT	809943 OUTSTANDING		12,350.00
49974	191542 ACCOUNTS_PAYA 9/13/2024 BLE	KING; CAELAN	809949 RECONCILED	9/30/2024	106.46
49922	191543 ACCOUNTS_PAYA  9/13/2024 BLE	OHIO SCHOLAR TRANSPORT	809952 RECONCILED	9/30/2024	16,405.25
50017	191660 ACCOUNTS_PAYA 9/20/2024 BLE	L&S FAMILY ENTERTAINMENT	809983 OUTSTANDING		240.00
49800	191416 ACCOUNTS_PAYA 9/9/2024 BLE	MARENEM INC	809994 RECONCILED	9/30/2024	281.88

Reference Number Check	k Number Type	Date	Name	Vendor # Status	Reconcile Date Void Date	Amount
49920	191544 ACCOUNTS_PAYA 9 BLE	9/13/2024	BLUUM OF TEXAS LLC	810018 RECONCILED	9/30/2024	\$ 13,426.50
50073	191661 ACCOUNTS_PAYA	9/20/2024	SECURLY INC	810034 RECONCILED	9/30/2024	2,350.00
50053	BLE 191662 ACCOUNTS_PAYA	9/20/2024	AMY STEVENS	810048 RECONCILED	9/30/2024	1,000.00
49969	BLE 191545 ACCOUNTS_PAYA	9/13/2024	HEATHER	810054 OUTSTANDING		6.47
50196	BLE 191767 REFUND	9/26/2024	FRANKS MICHELLE	810070 OUTSTANDING		125.65
49980	191663 REFUND	9/19/2024	DEATHERAGE STACEY HOLLINGSWORT	810093 OUTSTANDING		20.30
50021	191664 ACCOUNTS_PAYA 9 BLE	9/20/2024	H JENNIFER LOESCHE	810123 OUTSTANDING		13.02
50041	191665 ACCOUNTS_PAYA S BLE	9/20/2024	Z COMPANY ARTS	810124 OUTSTANDING		500.00
50193	191768 ACCOUNTS_PAYA S BLE	9/26/2024	JESSICA CLARK	810126 OUTSTANDING		26.46
49857	191546 ACCOUNTS_PAYA 9 BLE	9/13/2024	BRICKER GRAYDON LLP	810148 RECONCILED	9/30/2024	319.00
50040	191666 ACCOUNTS_PAYA 9 BLE	9/20/2024	JENNI WALLACE	810176 OUTSTANDING		1,000.00
49839	191547 ACCOUNTS_PAYA 9 BLE	9/13/2024	IMAGINE LEARNING LLC	810208 RECONCILED	9/30/2024	67,982.27
50087	191667 ACCOUNTS_PAYA 9 BLE	9/20/2024	IMAGINE LEARNING LLC	810208 OUTSTANDING		7,240.16
50189	191769 ACCOUNTS_PAYA 9 BLE	9/26/2024	IMAGINE LEARNING LLC	810208 OUTSTANDING		6,596.68
49958	191548 ACCOUNTS_PAYA 9 BLE	9/13/2024	ELIZABETH ROEHL	810251 OUTSTANDING		45.66
49924	191549 ACCOUNTS_PAYA 9 BLE	9/13/2024	CALVIN FACKRELL	810254 RECONCILED	9/30/2024	1,000.00
49876	191550 ACCOUNTS_PAYA S BLE	9/13/2024	JEFF BURTON	810262 OUTSTANDING		1,500.00
49792	191417 ACCOUNTS_PAYA 9 BLE	9/9/2024	OFFICE 360	810289 RECONCILED	9/30/2024	412.40
49892	191551 ACCOUNTS_PAYA S BLE	9/13/2024	OFFICE 360	810289 RECONCILED	9/30/2024	410.21
50055	191668 ACCOUNTS_PAYA S BLE	9/20/2024	OFFICE 360	810289 RECONCILED	9/30/2024	24.58
50119	191770 ACCOUNTS_PAYA 9 BLE	9/26/2024	OFFICE 360	810289 OUTSTANDING		1,438.45
49786	191418 ACCOUNTS_PAYA 9 BLE	9/9/2024	DAVID LEGG ARRANGEMENTS	810290 RECONCILED	9/30/2024	3,200.00
49894	191552 ACCOUNTS_PAYA 9 BLE	9/13/2024	QUIZIZZ INC	810297 RECONCILED	9/30/2024	14,040.00
50000	BLE 191795 ACCOUNTS_PAYA	9/20/2024	DRAGONFLY	810300 OUTSTANDING		813.50

Reference Number Ch	eck Number Type Date	Name	Vendor # Status	Reconcile Date Void Date	Amount
	BLE	ATHLETICS, LLC			
50242	191835 ACCOUNTS_PAYA 9/30/2024 BLE	DRAGONFLY ATHLETICS, LLC	810300 OUTSTANDING		\$ 1,830.00
50243	191833 ACCOUNTS_PAYA  9/30/2024 BLE	DRAGONFLY ATHLETICS, LLC	810300 OUTSTANDING		7,057.00
50244	191834 ACCOUNTS_PAYA 9/30/2024 BLE	DRAGONFLY ATHLETICS, LLC	810300 OUTSTANDING		692.00
49762	191419 ACCOUNTS_PAYA 9/9/2024 BLE	RHONDA PANGBURN	810301 RECONCILED	9/30/2024	100.00
50069	191669 ACCOUNTS_PAYA 9/20/2024 BLE	MCCROBY; ALEX	810304 RECONCILED	9/30/2024	750.00
49789	191420 ACCOUNTS_PAYA 9/9/2024 BLE	JENIFER MOORHEAD	810334 OUTSTANDING		11.40
49904	191553 ACCOUNTS_PAYA 9/13/2024 BLE	DREAM MAKER PRODUCTIONS	810338 RECONCILED	9/30/2024	116.70
49805	191421 ACCOUNTS_PAYA 9/9/2024 BLE	LPM ELECTRIC INC	810375 RECONCILED	9/30/2024	22,662.25
49848	191554 ACCOUNTS_PAYA 9/13/2024 BLE	CENTERVILLE BOWLING BOOSTERS	810405 RECONCILED	9/30/2024	230.00
49777	191422 ACCOUNTS_PAYA 9/9/2024 BLE	OHIO HIGH SCHOOL WRESTLING COACHES ASSOCIATION	810438 RECONCILED	9/30/2024	100.00
49847	191555 ACCOUNTS_PAYA  9/13/2024 BLE	BE WELL ENTERPRISES LLC	810443 RECONCILED	9/30/2024	19,735.00
50076	191670 ACCOUNTS_PAYA  9/20/2024 BLE	T-MOBILE	810498 RECONCILED	9/30/2024	1,672.65
50148	191771 ACCOUNTS_PAYA 9/26/2024 BLE	T-MOBILE	810498 OUTSTANDING		1,672.65
49914	191556 ACCOUNTS_PAYA 9/13/2024 BLE	GEM CITY BEHAVIORAL SOLUTIONS, LLC	810499 OUTSTANDING		5,000.00
49898	191557 ACCOUNTS_PAYA  9/13/2024 BLE	JUSTIN PHILLIP PERRY	810502 RECONCILED	9/30/2024	24,189.49
50043	191796 ACCOUNTS_PAYA 9/20/2024 BLE	REDTREE INVESTMENT GROUP	810514 OUTSTANDING		311.54
50252	191843 ACCOUNTS_PAYA  9/30/2024 BLE	REDTREE INVESTMENT GROUP	810514 OUTSTANDING		301.86
50253	191844 ACCOUNTS_PAYA  9/30/2024 BLE	REDTREE INVESTMENT GROUP	810514 OUTSTANDING		11.82
50165	191797 ACCOUNTS_PAYA  9/26/2024 BLE	HOMETOWN TICKETING, INC	810521 OUTSTANDING		331.35

Reference Number Che	eck Number Type Da	ate Name	Vendor # Status	Reconcile Date Void Dat	e Amount
50225	191820 ACCOUNTS_PAYA  9/30/20 BLE	24 HOMETOWN TICKETING, INC	810521 OUTSTANDING		\$ 5,091.09
50238	191831 ACCOUNTS_PAYA 9/30/20 BLE		810521 OUTSTANDING		2,597.75
50150	191772 ACCOUNTS_PAYA 9/26/20 BLE		810563 OUTSTANDING		7,361.60
50172	191773 ACCOUNTS_PAYA  9/26/20 BLE		810566 OUTSTANDING		92.20
49942	191558 ACCOUNTS_PAYA  9/13/20 BLE		810577 RECONCILED	9/30/2024	4,509.35
50050	191671 ACCOUNTS_PAYA 9/20/20 BLE		810577 RECONCILED	9/30/2024	4,208.30
49867	191559 ACCOUNTS_PAYA 9/13/20 BLE		810578 RECONCILED	9/30/2024	3,358.83
49986	191672 ACCOUNTS_PAYA 9/20/20 BLE		810578 RECONCILED	9/30/2024	1,007.18
49807	191423 ACCOUNTS_PAYA  9/9/202 BLE		810582 RECONCILED	9/30/2024	4,042.52
49913	191560 ACCOUNTS_PAYA 9/13/20 BLE		810592 RECONCILED	9/30/2024	69.60
50152	191774 ACCOUNTS_PAYA 9/26/20 BLE	24 ALTAFIBER	810592 OUTSTANDING		46.44
50170	191775 ACCOUNTS_PAYA 9/26/20 BLE	24 JAMES DILLINGHAM	810596 OUTSTANDING		55,556.00
49843	191561 ACCOUNTS_PAYA 9/13/20 BLE		810598 RECONCILED	9/30/2024	194.80
50168	191776 ACCOUNTS_PAYA 9/26/20 BLE		810626 OUTSTANDING		35.60
49806	191424 ACCOUNTS_PAYA 9/9/202 BLE		810633 RECONCILED	9/30/2024	1,418.56
50177	191777 ACCOUNTS_PAYA 9/26/20 BLE		810633 OUTSTANDING		1,058.92
49764	191425 ACCOUNTS_PAYA 9/9/202 BLE		810638 RECONCILED	9/30/2024	50.75
49930	191562 ACCOUNTS_PAYA 9/13/20 BLE		810642 RECONCILED	9/30/2024	7,200.00
49819	191426 ACCOUNTS_PAYA 9/9/202 BLE		810644 RECONCILED	9/30/2024	41,600.00
50191	191778 ACCOUNTS_PAYA  9/26/20 BLE		810645 OUTSTANDING		15,528.28
49854	191563 ACCOUNTS_PAYA 9/13/20 BLE		810647 RECONCILED	9/30/2024	3,363.30
50057	191673 ACCOUNTS_PAYA 9/20/20 BLE		810647 RECONCILED	9/30/2024	2,092.65
50141	191779 ACCOUNTS_PAYA 9/26/20		810647 OUTSTANDING		890.50

Reference Number C	Check Number Type	Date	Name	Vendor # Status	Reconcile Date Void Date	Amount
	BLE		BOTTLING			
49927	191564 ACCOUNTS_PAYA BLE	9/13/2024	ACUITY BRANDS LIGHTING INC	810650 RECONCILED	9/30/2024	\$ 6,400.00
49981	191674 REFUND	9/19/2024	ELIZABETH SECHRIST	810651 OUTSTANDING		163.50
49979	191675 REFUND	9/19/2024	HOLLY CUMMINGS	810652 VOID	10/11/2024	100.00
49978	191676 REFUND	9/19/2024	MELISSA EVANS	810653 OUTSTANDING		10.60
49998	191677 ACCOUNTS_PAYA BLE	9/20/2024	AUDREY McCLURE	810654 OUTSTANDING		27.14
49906	191565 ACCOUNTS_PAYA BLE	9/13/2024	MOHAWK USA LLC	810655 OUTSTANDING		10,120.50
50139	191780 ACCOUNTS_PAYA BLE	9/26/2024	COACH CLIFF'S GAGA	810658 OUTSTANDING		210.00
50153	191781 ACCOUNTS_PAYA BLE	9/26/2024	OHIO ASSOCIATION FOR	810659 OUTSTANDING		110.00
49923	191566 ACCOUNTS_PAYA BLE	9/13/2024	JOE WESCHE	810660 RECONCILED	9/30/2024	1,500.00
49832	191428 ACCOUNTS_PAYA BLE	9/10/2024	HOME2 SUITES BY HILTON	810661 RECONCILED	9/30/2024	271.72
50003	191678 ACCOUNTS_PAYA BLE	9/20/2024	GREEN OUR PLANET	810662 OUTSTANDING		2,500.00
49864	191567 ACCOUNTS_PAYA BLE	9/13/2024	GRETA STRANGE	810663 OUTSTANDING		184.07
49965	191568 ACCOUNTS_PAYA BLE	9/13/2024	GRETA STRANGE	810663 OUTSTANDING		125.49
49943	191569 ACCOUNTS_PAYA BLE	9/13/2024	IRONMAN TOURNAMENTS, LLC	810667 OUTSTANDING		750.00
50078	191679 ACCOUNTS_PAYA BLE	9/20/2024	TREVOR BOTTLES	810668 OUTSTANDING		50.00
49878	191570 ACCOUNTS_PAYA BLE	9/13/2024	ALFRED MUSIC	810669 RECONCILED	9/30/2024	405.00
49941	191571 ACCOUNTS_PAYA BLE	9/13/2024	JA LAROSSA CPA PC	810670 RECONCILED	9/30/2024	300.00
49911	191572 ACCOUNTS_PAYA BLE	9/13/2024	STAY OTHER	810671 OUTSTANDING		103.50
50060	191680 ACCOUNTS_PAYA BLE	9/20/2024	ALEXANDRA BISSMAN	810675 OUTSTANDING		300.00
50194	191782 REFUND	9/26/2024	ALISHA JUSTICE	810676 OUTSTANDING		56.05
50051	191681 ACCOUNTS_PAYA BLE	9/20/2024	JOSEPH PEARCE	810677 OUTSTANDING		420.00
50004	191682 ACCOUNTS_PAYA BLE	9/20/2024	JENNIFER HOLDEN	810678 OUTSTANDING		308.00
50198	191783 REFUND	9/26/2024	KACI MACE	810679 OUTSTANDING		26.05
50197	191784 REFUND	9/26/2024	RENEE BAKER	810680 OUTSTANDING		25.60

<b>Reference Number</b>	Check Number Type	Date	Name	Vendor # Status	Reconcile Date Void Date	Amount
50205	191800 ACCOUNTS_PAYA BLE	A 9/27/2024	SWOOSH Insurance Consortium	900005 OUTSTANDIN	G	\$ 756,931.16
50215	191801 ACCOUNTS_PAYA BLE	A 9/27/2024	SWOOSH Insurance Consortium	900005 OUTSTANDIN	G	4,471.29
50247	191836 ACCOUNTS_PAYA BLE	A 9/30/2024	SWOOSH Insurance Consortium	900005 OUTSTANDIN	G	6,094.63
50248	191837 ACCOUNTS_PAYA BLE	A 9/30/2024	SWOOSH Insurance Consortium	900005 OUTSTANDIN	G	2,787.51
50204	191803 ACCOUNTS_PAYA BLE	A 9/27/2024	METLIFE	900008 OUTSTANDIN	3	37,566.91
50208	191804 ACCOUNTS_PAYA BLE	A 9/27/2024	METLIFE	900008 OUTSTANDIN	G	306.70
50209	191805 ACCOUNTS_PAYA BLE	A 9/27/2024	METLIFE	900008 OUTSTANDIN	G	238.30
50212	191802 ACCOUNTS_PAYA BLE	A 9/27/2024	METLIFE	900008 OUTSTANDIN	G	151.04
49728	0 ACCOUNTS_PAYA BLE	9/5/2024	STATE TEACHERS RETIREMENT SYS	901022 VOID	9/5/2024	183,410.00
50207	191807 ACCOUNTS_PAYA BLE	A 9/27/2024	STATE TEACHERS RETIREMENT SYS	901022 OUTSTANDIN	G	183,410.00
50211	191806 ACCOUNTS_PAYA BLE	A 9/27/2024	STATE TEACHERS RETIREMENT SYS	901022 OUTSTANDIN	G	15,414.56
50214	191808 ACCOUNTS_PAYA BLE	A 9/27/2024	STATE TEACHERS RETIREMENT SYS	901022 OUTSTANDIN	G	15,414.56
50223	191821 ACCOUNTS_PAYA BLE	4 9/30/2024	STATE TEACHERS RETIREMENT SYS	901022 OUTSTANDIN	G	183,410.00
49730	0 ACCOUNTS_PAYA BLE	A 9/5/2024	SCHOOL EMPLOYEES RETIREMENT	901030 VOID	9/5/2024	76,677.00
50210	191810 ACCOUNTS_PAYA BLE	A 9/27/2024	SCHOOL EMPLOYEES RETIREMENT	901030 OUTSTANDIN	G	76,677.00
50213	191811 ACCOUNTS_PAYA BLE	A 9/27/2024	SCHOOL EMPLOYEES RETIREMENT	901030 OUTSTANDIN	G	2,802.40
50218	191809 ACCOUNTS_PAYA BLE	A 9/27/2024	SCHOOL EMPLOYEES RETIREMENT	901030 OUTSTANDIN	G	2,802.40
50224	191822 ACCOUNTS_PAYA BLE	A 9/30/2024	SCHOOL EMPLOYEES RETIREMENT	901030 OUTSTANDIN	G	76,677.00
50063	191798 ACCOUNTS_PAYA BLE	A 9/20/2024	LEBANON CITIZENS	901035 OUTSTANDIN	G	25.00
50219	191812 ACCOUNTS_PAYA	A 9/27/2024	LEBANON	901035 OUTSTANDIN	G	67.08

Reference Number Ch	eck Number Type Date	Name	Vendor # Status	Reconcile Date Void Date	Amount
	BLE	CITIZENS			
50221	191813 ACCOUNTS_PAYA  9/27/2024 BLE	LEBANON CITIZENS	901035 OUTSTANDING		\$ 239.72
49977	191799 ACCOUNTS_PAYA   9/13/2024 BLE	LEBANON CITY SCHOOLS	901040 OUTSTANDING		518.72
49983	191573 ACCOUNTS_PAYA  9/18/2024 BLE	LEBANON CITY SCHOOLS	901040 OUTSTANDING		377,092.33
50230	191825 ACCOUNTS_PAYA 9/30/2024 BLE	LEBANON CITY SCHOOLS	901040 OUTSTANDING		1,147.82
50233	191830 ACCOUNTS_PAYA 9/30/2024 BLE	LCSD PAYROLL/MEDICA RE	901041 OUTSTANDING		25,985.12
50234	191829 ACCOUNTS_PAYA  9/30/2024 BLE	LCSD PAYROLL/MEDICA RE	901041 OUTSTANDING		24,501.16
50235	191828 ACCOUNTS_PAYA  9/30/2024 BLE	LCSD PAYROLL/MEDICA RE	901041 OUTSTANDING		118.42
50239	191832 ACCOUNTS_PAYA  9/30/2024 BLE	WARREN COUNTY AUDITOR	901050 OUTSTANDING		258,450.99
50251	191842 ACCOUNTS_PAYA  9/30/2024 BLE	WARREN COUNTY AUDITOR	901050 OUTSTANDING		511.60
49731	0 ACCOUNTS_PAYA  9/5/2024 BLE	WARREN COUNTY ESC	901055 VOID	9/5/2024	1,368.79
50220	191814 ACCOUNTS_PAYA  9/27/2024 BLE	WARREN COUNTY ESC	901055 OUTSTANDING		1,368.79
50227	191823 ACCOUNTS_PAYA  9/30/2024 BLE	WARREN COUNTY ESC	901055 OUTSTANDING		1,333.56
49729	0 ACCOUNTS_PAYA  9/5/2024 BLE	TUITION	901090 VOID	9/5/2024	10,871.03
50216	191815 ACCOUNTS_PAYA  9/27/2024 BLE	TUITION	901090 OUTSTANDING		10,871.19
50226	191824 ACCOUNTS_PAYA  9/30/2024 BLE	TUITION	901090 OUTSTANDING		21,411.94
50217	191816 ACCOUNTS_PAYA  9/27/2024 BLE	BUSINESSOLVER. COM, INC.	901106 OUTSTANDING		0.81
50206	191817 ACCOUNTS_PAYA  9/27/2024 BLE	RELIASTAR LIFE INSURANCE CO.	905715 OUTSTANDING		2,197.33
50241	0 ACCOUNTS_PAYA  9/30/2024 BLE	RELIASTAR LIFE INSURANCE CO.	905715 VOID	9/30/2024	10.39
50245	191839 ACCOUNTS_PAYA  9/30/2024 BLE	RELIASTAR LIFE INSURANCE CO.	905715 OUTSTANDING		22.10
50246	191838 ACCOUNTS_PAYA  9/30/2024 BLE	RELIASTAR LIFE INSURANCE CO.	905715 OUTSTANDING		10.39
50249	191841 ACCOUNTS_PAYA  9/30/2024 BLE	RELIASTAR LIFE INSURANCE CO.	905715 OUTSTANDING		36.36

<b>Reference Number</b>	Check Number	Туре	Date	Name	Vendor #	Status	Reconcile Date	Void Date	Amount
50250		ACCOUNTS_PAYA BLE	9/30/2024	RELIASTAR LIFE INSURANCE CO.	905715	OUTSTANDING			\$ 118.06
50232		ACCOUNTS_PAYA BLE	9/30/2024	CHARD SNYDER & ASSOCIATES	905719	OUTSTANDING			2,000.00
50254		ACCOUNTS_PAYA BLE	9/30/2024	CHARD SNYDER & ASSOCIATES	905719	OUTSTANDING			1,599.98
Grand Total									\$ 4,644,164.23

#### Lebanon City School District Bank Reconciliation September 30, 2024

#### BANK & INVESTMENT ACCOUNTS

LCNB Operating Account - Current Balance Change Funds Dragonfly - Ending Balance	\$	15,018,384.80 60.00 38,387.00
STAR Ohio - General (33648) STAR Ohio - Expendable Scholarships (68988) STAR Ohio - Nonexpendable Scholarships (68979) STAR Ohio - Construction Retainage (76921)		11,169,084.12 171,573.82 131,326.98 2,581.49
STAR Ohio - Retainage (76887) Red Tree/US Bank Investment Fund Huntington - HCS Investment Fund 020103 (NetXInvestor)		45,015.50 2,408,393.68 18,672,184.43
Huntington - Ties investment Fund 020103 (NetAnivestor) Huntington ICS Demand Deposit Investment Fund - 0242 (Depositor Control Panel) Huntington Economy Checking - 0242		4,761,871.25 25,877.52
TOTAL	\$	52,444,740.59
OUTSTANDING CHECKS	_	
O/S Checks - LCNB Operating		(758,981.16)
BANK ADJUSTMENTS	-	
Pay K-12 Fraudulent Deposits & Subsequent Chargebacks w/ fees		2,689.87
Interest to be Transferred to Operating Acct from LCNB Payroll Acct Medicare Board Share not transferred from Operating to Payroll Acct for 8/5/24 pay - <i>Transf 10/3/24</i> Medicare Board Share not transferred from Operating to Payroll Acct for 8/20/24 pay - <i>Transf 10/3/24</i>		4.22 (411.26) (411.26)
9/6/24 Special Pay 2 - Gross not transferred from Operating to Payroll - <i>Transferred 10/3/24</i> 9/6/24 Special Pay - Gross not transferred from Operating to Payroll - <i>Transferred 10/4/24</i> Account Analysis Charge needs transferred from Operating to Payroll - <i>Transferred 10/3/24</i>		(10,119.89) (9,481.19) (67.08)
Receipt #128806 from 9/30/24 - Posted in USAS but not deposited to bank until Oct Receipt #128805 from 9/30/24 - Posted in USAS but not deposited to bank until Oct Receipt #128804 from 9/30/24 - Posted in USAS but not deposited to bank until Oct		5.00 126.00 416.03
ADJUSTED BANK BALANCE	\$	51,668,509.87
BOOK BALANCE		
Cash Summary Report - Fund Balance	\$	51,809,482.99
ADJUSTMENTS TO BOOK	_	
Reconciling Item		3,280.53
SERS Memo Ck does not match bank withdrawal		(150,780.11)
9/17/24 Cafeteria Deposit not in USAS, but posted to bank		2.24

9/30/24 PaySchools Deposited to bank in September, posted to USAS in Oct	3,304.30
9/30/24 PaySchools Deposited to bank in September, posted to USAS in Oct	1,415.50
9/30/24 PaySchools Deposited to bank in September, posted to USAS in Oct	455.00
9/30/24 PaySchools Deposited to bank in September, posted to USAS in Oct	148.00
9/30/24 Reconciling Item	1,201.42
ADJUSTED BOOK BALANCE	51,668,509.87
	<b>↓</b>
ADJUSTED BALANCE	-
Reviewed By:	Date:

### Lebanon City School District Payroll Reconciliation September 30, 2024

LCNB Payroll Account - Current Balance					
Outstanding Checks					
O/S Checks - LCNB Payroll	(40,284.91)				
Deposits in Transit					
Adjusted Bank Balance	(20,456.13)				
Adjustments					
Interest for Current Month - To be transferred to Operating Account - <i>Transferred 10/1/24</i> Medicare Board Share not transferred from Operating Acct for 8/5/24 pay - <i>Transferred 10/3/24</i> Medicare Board Share not transferred from Operating Acct for 8/20/24 pay - <i>Transferred 10/3/24</i>	(4.22) 411.26 411.26				
<ul> <li>8/20 Regular Pay: Federal Income Tax - Paid more than USPS Item Summary Report</li> <li>8/20/24 Correction Pay: Federal Income Tax Payment - Paid to IRS in September</li> <li>8/22/24 Correction Pay: Federal Income Tax Payment - Paid to IRS in September</li> <li>8/20/24 Voided Pay Correction: Federal Income Tax Payment - Paid to IRS in September</li> <li>8/22/24 Voided Pay Correction: Federal Income Tax Payment - Paid to IRS in September</li> </ul>	0.06 (8.04) (94.24) 69.82 293.55				
<ul> <li>8/20 Correction Pay: Ohio Tax</li> <li>8/22 Correction Pay: Ohio Tax</li> <li>8/20 Voided Pay Correction: Ohio Tax</li> <li>8/22 Voided Pay Correction: Ohio Tax</li> </ul>	(1.45) (33.20) 17.16 74.51				
<ul> <li>8/20 Regular Pay: SERS - Paid more than USPS Item Summary Reports</li> <li>8/20/24 Correction Pay: SERS Payment - Paid in September</li> <li>8/22/24 Correction Pay: SERS Payment - Paid in September</li> <li>8/20/24 Voided Pay Correction: SERS Payment - Paid in September</li> <li>8/22/24 Voided Pay Correction: SERS Payment - Paid in September</li> </ul>	120.19 109.80 334.95 (27.75) (181.43)				
<ul><li>8/20/24 Correction Pay: Lebanon City Income Tax Overpayment (by physical ck)</li><li>8/22/24 Correction Pay: Lebanon City Income Tax Overpayment (by physical ck)</li></ul>	12.31 23.03				
9/6/24 Special Pay 2 - Gross not transferred from Operating to Payroll - <i>Transferred 10/3/24</i> 9/6/24 Special Pay - Gross not transferred from Operating to Payroll - <i>Transferred 10/4/24</i> Account Analysis Charge needs transferred from Operating to Payroll - <i>Transferred 10/3/24</i>	10,119.89 9,481.19 67.08				
9/25/24 Underpaid Sunlife Supplemental Ins	(236.75)				
9/30/24 Reconciling Item	(502.85)				

Adjusted Balance (0.00)

Reconciliation Reviewed By:\_\_\_\_\_

#### Lebanon City School District Interest Income for Month Ending September 30, 2024

Fund Name	Fund Number		Fund Balance	% of Total Fund Balance		Interest to be Allocated		Interest to Post	
General Fund	001	\$	32,796,843.47	66.09%	\$	112,383.19	\$	74,268.83	
Bond Retirement Fund	002	\$	11,961,139.67	24.10%	\$	112,383.19	\$	27,086.14	
Lebanon Athletics Facilities PI	003-9008	\$	240,573.22	0.48%	\$	112,383.19	\$	544.78	
Capital Projects Fund	003-9099	\$	2,411,768.18	4.86%	\$	112,383.19	\$	5,461.48	
Construction Fund	004-9000	\$	46,509.97	0.09%	\$	112,383.19	\$	105.32	
Food Service Fund	006	\$	629,029.29	1.27%	\$	112,383.19	\$	1,424.44	
Classroom Facilities Maint. Fund	034-0000	\$	746,395.74	1.50%	\$	112,383.19	\$	1,690.22	
St. Francis Fund	401-90xx	\$	75,319.70	0.15%	\$	112,383.19	\$	170.56	
LUMK Fund	401-91xx	\$	8,230.36	0.02%	\$	112,383.19	\$	18.64	
Lebanon Christian Fund	401-92xx	\$	99,029.51	0.20%	\$	112,383.19	\$	224.25	
Classroom Facilities LFI Share	004-9003	\$	324,393.01	0.65%	\$	112,383.19	\$	734.59	
Classroom Facilities Fund State Share	010-9900	\$	-	0.00%	\$	112,383.19	\$	-	
Classroom Facilities Fund Local Share	010-9901	\$	288,777.99	0.58%	\$	112,383.19	\$	653.94	
		\$	49,628,010.11	100.00%			\$	112,383.19	
Expendable Trust Accounts	-								
Administration Scholarship	007-9003	\$	1,568.13	0.92%	\$	742.56	\$	6.82	
Dennis Jeffery Scholarship	007-9006	\$	123.45	0.07%	\$	742.56	\$	0.54	
Audrey Aileen Kite Scholarship	007-9007	\$	139,647.53	81.75%	\$	742.56	\$	607.00	
Jarod Bennett Scholarship	007-9009	\$	612.83	0.36%	\$	742.56	\$	2.66	
Donald L. Palmer Scholarship	007-9013	\$	8,480.44	4.96%	\$	742.56	\$	36.86	
Diversity/Achievement Scholarship	007-9017	\$	553.36	0.32%	\$	742.56	\$	2.41	
Gloria Taylor Memorial Scholarship	007-9019	\$	12,121.06	7.10%	\$	742.56	\$	52.69	
Molly McCool Scholarship	007-9100	\$	244.31	0.14%	\$	742.56	\$	1.06	
Rosalee Satchell/Domino's Pizza Scholar	007-9101	\$	7,480.15	4.38%	\$	742.56	\$	32.52	
		\$	170,831.26	100.00%			\$	742.56	
Non-Expendable Trust Accounts	_							0.00	
Louisa Wright Scholarship	008-0000	\$	15,936.78	12.18%	\$	568.38	\$	69.25	
Michael Rourke Scholarship	008-9001	\$	3,675.98	2.81%	\$	568.38	\$	15.97	
Friends of Academics Scholarship	008-9002	\$	104,798.88	80.12%	\$	568.38	\$	455.36	
Ron Lefeber Scholarship	008-9004	\$	6,396.96	4.89%	\$	568.38	\$	27.80	
		\$	130,808.60	100.00%			\$	568.38	

Grand Total Interest \$ 113,694.13

#### Lebanon City School District Interest Income for Month Ending September 30, 2024

Fund Name	Fund Number	 Fund Balance	% of Total Fund Balance	 Interest to be Allocated	In	terest to Post
General Fund	001	\$ 32,796,843.47	66.09%	\$ 112,383.19	\$	74,268.83
Bond Retirement Fund	002	\$ 11,961,139.67	24.10%	\$ 112,383.19	\$	27,086.14
Lebanon Athletics Facilities PI	003-9008	\$ 240,573.22	0.48%	\$ 112,383.19	\$	544.78
Capital Projects Fund	003-9099	\$ 2,411,768.18	4.86%	\$ 112,383.19	\$	5,461.48
Construction Fund	004-9000	\$ 46,509.97	0.09%	\$ 112,383.19	\$	105.32
Food Service Fund	006	\$ 629,029.29	1.27%	\$ 112,383.19	\$	1,424.44
Classroom Facilities Maint. Fund	034-0000	\$ 746,395.74	1.50%	\$ 112,383.19	\$	1,690.22
St. Francis Fund	401-90xx	\$ 75,319.70	0.15%	\$ 112,383.19	\$	170.56
LUMK Fund	401-91xx	\$ 8,230.36	0.02%	\$ 112,383.19	\$	18.64
Lebanon Christian Fund	401-92xx	\$ 99,029.51	0.20%	\$ 112,383.19	\$	224.25
Classroom Facilities LFI Share	004-9003	\$ 324,393.01	0.65%	\$ 112,383.19	\$	734.59
Classroom Facilities Fund State Share	010-9900	\$ -	0.00%	\$ 112,383.19	\$	-
Classroom Facilities Fund Local Share	010-9901	\$ 288,777.99	0.58%	\$ 112,383.19	\$	653.94
		\$ 49,628,010.11	100.00%		\$	112,383.19
Expendable Trust Accounts	_					0.00
Administration Scholarship	007-9003	\$ 1,568.13	0.92%	\$ 742.56	\$	6.82
Dennis Jeffery Scholarship	007-9006	\$ 123.45	0.07%	\$ 742.56	\$	0.54
Audrey Aileen Kite Scholarship	007-9007	\$ 139,647.53	81.75%	\$ 742.56	\$	607.00
Jarod Bennett Scholarship	007-9009	\$ 612.83	0.36%	\$ 742.56	\$	2.66
Donald L. Palmer Scholarship	007-9013	\$ 8,480.44	4.96%	\$ 742.56	\$	36.86
Diversity/Achievement Scholarship	007-9017	\$ 553.36	0.32%	\$ 742.56	\$	2.41
Gloria Taylor Memorial Scholarship	007-9019	\$ 12,121.06	7.10%	\$ 742.56	\$	52.69
Molly McCool Scholarship	007-9100	\$ 244.31	0.14%	\$ 742.56	\$	1.06
Rosalee Satchell/Domino's Pizza Scholar	007-9101	\$ 7,480.15	4.38%	\$ 742.56	\$	32.52
		\$ 170,831.26	100.00%		\$	742.56
Non-Expendable Trust Accounts						0.00
Louisa Wright Scholarship	- 008-0000	\$ 15,936.78	12.18%	\$ 568.38	\$	69.25
Michael Rourke Scholarship	008-9001	\$ 3,675.98	2.81%	\$ 568.38	\$	15.97
Friends of Academics Scholarship	008-9002	\$ 104,798.88	80.12%	\$ 568.38	\$	455.36
Ron Lefeber Scholarship	008-9004	\$ 6,396.96	4.89%	\$ 568.38	\$	27.80
		\$ 130,808.60	100.00%		\$	568.38
						0.00

Grand Total Interest \$ 113,694.13